



Article

Primordial Gravitational Waves and Reheating in a New Class of Plateau-Like Inflationary Potentials

Siri Chongchitnan

E. A. Milne Centre for Astrophysics, University of Hull, Cottingham Rd., Hull HU6 7RX, UK; s.chongchitnan@hull.ac.uk

Received: 24 May 2018; Accepted: 28 June 2018; Published: 2 July 2018



Abstract: We study a new class of inflation model parametrized by the Hubble radius, such that $aH \propto \exp(-\alpha\phi)^n$. These potentials are plateau-like, and reduce to the power-law potentials in the simplest case n=2. We investigate the range of model parameters that is consistent with current observational constraints on the scalar spectral index and the tensor-to-scalar ratio. The amplitude of primordial gravitational waves in these models is shown to be accessible by future laser interferometers such as DECIGO. We also demonstrate how these observables are affected by the temperature and equation of state during reheating. We find that a large subset of this model can support instantaneous reheating, as well as very low reheating temperatures of order a few MeV, giving rise to interesting consequences for dark-matter production.

Keywords: cosmology; gravitational waves; inflation

1. Introduction

As cosmology progresses into the next decade, new ambitious experiments will probe physics of the early Universe with unprecedented precision. Some of the most exciting upcoming experiments are those that endeavour to measure the stochastic background of primordial gravitational waves, either directly using laser interferometers [1–3] or indirectly via the measurement of B-mode polarization in the cosmic microwave background (CMB) [4–6]. A weak but measurable amplitude of gravitational waves are widely considered to be a strong evidence that an inflation-like process occurred in the early Universe.

The predicted amplitude of the inflationary gravitational-wave background depends on *when* the Fourier modes corresponding to the detection frequencies exited the Hubble radius during inflation. This moment of so-called horizon-exit is normally captured by the e-fold number, N, defined as the scale factor, a(t), measured at the end of inflation, divided by that at cosmic time t:

$$N(t) = \ln \frac{a(t_{\text{end}})}{a(t)},\tag{1}$$

so that *N* is initially positive and decreases to 0 at the end of inflation.

To precisely measure N, nothing less than modelling the entire history of the Universe is required [7]. Key cosmic events post-inflation are now fairly well understood except for the *reheating* epoch, that is required to convert energy in the inflaton into a thermal bath, subsequently filling the Universe with radiation. Reheating is usually modelled as a post-inflationary oscillation and gradual decay of the inflaton around the minimum of the inflaton potential (see [8–10] for reviews of reheating).

This paper demonstrates how inflationary observables from plateau-like potentials may be affected by the details of the reheating process, thus shedding light on what we might learn about inflation from the next generation of CMB polarization and gravitational-wave experiments.

Universe 2018, 4, 77 2 of 14

We illustrate this point by constructing an interesting family of inflation models partially introduced in our previous work [11]. These models, constructed simply by parametrizing the Hubble radius, were shown to have a remarkable relationship with the power-law potential $V(\phi) \propto \phi^k$. This work goes further by generalising the model presented in [11]. We will show that the generalised models are a family of plateau-like potentials that are consistent with the current observational constraints from the Planck satellite [12] for a wide range of reheating conditions.

For the rest of this work, We will work with the reduced Planck unit in which $m_{\rm Pl}/\sqrt{8\pi}=1$. We will only consider single-field inflation models with the usual canonical Lagrangian. Consequently, the inflationary Universe can be described by the Friedmann-Robertson-Walker metric with zero spatial curvature.

2. The $\mathcal{H}(\phi)$ Parametrization

In [11], we presented models of inflation parametrized by the inverse Hubble radius is defined as

$$\mathcal{H}(\phi) \equiv aH,\tag{2}$$

where ϕ is the inflaton value in unit of the Planck mass, and $H \equiv \dot{a}/a$ is the Hubble parameter. We summarise the key ideas and equations of our formalism below.

The quantity $\mathcal{H}(\phi)$ is a crucial link between inflationary expansion and the evolution of Fourier modes of density perturbations, since a Fourier mode with wavenumber k exits the Hubble radius during inflation at the instant when $k = \mathcal{H}$. It seems natural to explore the parameter space of single-field inflation models by exploiting this link.

Once $\mathcal{H}(\phi)$ is specified, the inflaton potential $V(\phi)$ is completely determined using the following flowchart (all relations are exact).

$$\mathcal{H}(\phi) \implies E_{1} = \mathcal{H}' / \mathcal{H}$$

$$\epsilon = \frac{2}{\left(E_{1} + \sqrt{(E_{1})^{2} + 2}\right)^{2}}$$

$$\downarrow \downarrow$$

$$H(\phi) = H_{\text{end}} \exp \left| \int_{\phi_{\text{end}}}^{\phi} \sqrt{\epsilon/2} \, d\phi \right|$$

$$\downarrow \downarrow$$

$$V(\phi) = H^{2}(3 - \epsilon)$$
(3)

The potential can be expressed more explicitly as

$$V(\phi) = H_{\text{end}}^2 \exp \left| \sqrt{2} \int_{\phi_{\text{end}}}^{\phi} \beta(\phi) \, d\phi \right| (3 - \beta^2),$$
where $\beta(\phi) \equiv \sqrt{E_1^2/2 + 1} - E_1/\sqrt{2}.$ (4)

In fact, the reverse also holds: once $V(\phi)$ is specified, $\mathscr{H}(\phi)$ can also be determined by solving the Hamilton-Jacobi differential equation:

$$[H'(\phi)]^2 - \frac{3}{2}H^2(\phi) = -\frac{1}{2}V(\phi),\tag{5}$$

and the definition $\epsilon \equiv 2 (H'/H)^2$.

Universe **2018**, 4, 77 3 of 14

It is also useful to define the following variable

$$E_n(\phi) \equiv \frac{\mathscr{H}^{(n)}(\phi)}{\mathscr{H}(\phi)}.$$
 (6)

The first few values of E_n (n = 1, 2, 3) will determine the next-to-leading-order expressions for the inflationary observables r (the tensor-to-scalar ratio) and n_s (the spectral index of scalar perturbations). By definition, inflation occurs as long as the Hubble radius shrinks, i.e.,

Inflation
$$\iff \frac{d}{dt}\mathcal{H} > 0 \iff E_1 > 0.$$
 (7)

Therefore, in our framework, an inflation model can be constructed using an *increasing* function $\mathcal{H}(\phi)$, with inflation ending at a maximum point.

It is worth comparing this approach to the Hamilton-Jacobi formalism previously used to explore the parameter space for single-field inflation [13–16]. In this approach, $H(\phi)$ (the energy scale of inflation) is specified, where

Inflation
$$\iff \frac{\mathrm{d}}{\mathrm{d}t}H < 0 \iff \epsilon < 1.$$
 (8)

while $\mathcal{H}(\phi)$ must be a decreasing function, $H(\phi)$ can either be decreasing or increasing¹. The two approaches are quite different, but complementary ² (see [11,17] for further dynamical comparisons).

Finally, the observables r and n_s can be evaluated using the usual next-to-leading order expressions [14]:

$$r \simeq 16\epsilon [1 - C(\sigma + 2\epsilon)],$$

$$n_s \simeq 1 + \sigma - (5 - 3C)\epsilon^2 - \frac{1}{4}(3 - 5C)\sigma\epsilon + \frac{1}{2}(3 - C)\xi,$$

$$(9)$$

where $C=4(\ln 2+\gamma)-5\simeq 0.0814514$ (with γ the Euler-Mascheroni constant). The so-called 'Hubble slow-roll' parameters (even though slow roll is neither required nor assumed in this work) are defined as

$$\epsilon \equiv 2 \left(\frac{H'}{H}\right)^2, \quad \eta \equiv 2 \frac{H''}{H}, \quad \xi \equiv 4 \frac{H'H'''}{H^2},$$

$$\sigma \equiv 2\eta - 4\epsilon.$$
(10)

They are related to E_n by:

As long as $\dot{H} = H'(\phi)\dot{\phi} < 0$, which is a consequence of the Null-Energy Condition.

In particular, Reference [16] used the Hamilton-Jacobi approach to construct a family of plateau-like potentials using truncated series with stochastic coefficients drawn from special distributions, whereas we construct similar models using a simple Gaussian function.

Universe 2018, 4, 77 4 of 14

$$\epsilon = \frac{2}{\left(E_{1} + \sqrt{(E_{1})^{2} + 2}\right)^{2}},$$

$$\eta = \frac{\epsilon(2E_{2} + 3) - 1}{1 + \epsilon},$$

$$\xi = \frac{\epsilon}{(1 + \epsilon)^{3}} \left(3\epsilon^{3} - 2\sqrt{2}\epsilon^{5/2}E_{3} - 2E_{2}\epsilon^{2} + 8\epsilon(E_{2})^{2} - 3\epsilon^{2} \dots \right)$$

$$- 4\sqrt{2}E_{3}\epsilon^{3/2} + 28\epsilon E_{2} + 17\epsilon - 2\sqrt{2}E_{3}\sqrt{\epsilon} - 2E_{2} - 9\right).$$
(11)

Equation (9) have been shown to be in very good agreement with the numerical results calculated using the Mukhanov-Sasaki formalism even for models that do not obey the usual slow-roll conditions (ϵ_V , $|\eta_V| \ll 1$) [18]. Significant inaccuracies may occur if inflation is interrupted by a brief period of fast roll, causing a feature in the scalar power spectrum [19,20]. This situation does not occur in our present investigation.

3. Reheating and e-Folding

The amount of inflation is measured by the number of e-folds, N, defined in Equation (1). We will be particularly interested in the value of N corresponding to the moment when CMB-scale perturbations exited the Hubble radius. This number, denoted N_* , is required to be around 60 to solve the horizon problem. Although it is possible to discuss inflationary predictions by simply specifying some plausible values N_* , the predictions for observables in some models are highly sensitive to the choice of N_* . In fact, it is quite easy to make the observable predictions more precise and physically meaningful by using a simple two-parameter model of reheating, which we will discuss below.

In the context of single-field inflation model, we define the corresponding inflaton value, ϕ_* , via the relation

$$\frac{\mathrm{d}N}{\mathrm{d}\phi} = \frac{H}{2H'} \implies N_* = \int_{\phi_{\mathrm{end}}}^{\phi_*} \frac{H}{2H'} \,\mathrm{d}\phi. \tag{12}$$

To calculate N_* (or ϕ_*) in a given inflation model, one must also incorporate all post-inflation physics relevant to the evolution of each Fourier mode. To this end, we postulate a period of reheating between the end of inflation and the onset of radiation dominated era. In this work, we will adapt the reheating parametrization from the work of Martin and Ringeval [21,22], which was subsequently used by several previous authors (e.g., [23–25]). In this formalism, reheating is parametrized by two variables: the temperature, $T_{\rm reh}$, and the mean equation of state, \bar{w} , of the effective fluid during reheating. We briefly comment on the possible values of these parameters below.

The temperature is related to the energy density during reheating by

$$\rho_{\rm reh} = \frac{\pi^2}{30} g_* T_{\rm reh'}^4 \tag{13}$$

where g_* is the relativistic degree of freedom at that time. We take $g_* = 100$ in this work, although our results are insensitive to the possible small variation in the theoretical value of g_* [26]. A lower limit on $T_{\rm reh}$ is around a few MeV, for consistency with Big-Bang nucleosynthesis (BBN) predictions [27,28]. An upper bound for $T_{\rm reh}$ also exists, stemming from the case when the entire energy density in the inflaton decays instantaneously at the end of inflation, i.e., when $\rho_{\rm reh} = \rho_{\rm end}$.

The mean equation of state, \bar{w} , arises from modelling the post-inflation plasma as a perfect fluid. A conservative bound for \bar{w} is

$$-\frac{1}{2} < \bar{w} < 1.$$

Universe 2018, 4, 77 5 of 14

The lower bound follows from the condition that inflation ends, while the upper bound follows from the dominant energy condition. However, many reheating models in the literature require \bar{w} in the smaller range

$$0 < \bar{w} < 0.25$$

(see for example [29]). For the remainder of our work, we will plot results using these 4 boundary values of \bar{w} , namely, -1/3, 0, 0.25 and 1.

The two reheating parameters are encapsulated by the parameter R_{rad} given by

$$\ln R_{\rm rad} = \frac{1 - 3\bar{w}}{12(1 + \bar{w})} \ln \frac{\rho_{\rm reh}}{\rho_{\rm end}},\tag{14}$$

where $\rho_{\text{end}} = 3H_{\text{end}}^2$. We can then solve the following algebraic equation for ϕ_* :

$$\ln R_{\rm rad} = N_* + \ln \left(\frac{k_*}{\rho_{\gamma}^{1/4}} \right) - \frac{1}{2} \ln \left(\frac{H_*}{\sqrt{3}} \right) - \frac{1}{2\sqrt{2}} \left| \int_{\phi_{\rm end}}^{\phi_*} \sqrt{\epsilon} \, d\phi \right|. \tag{15}$$

(This equation is a variant of Equation (15) in [21]). Here $\rho_{\gamma}=3H_{0}^{2}\Omega_{\gamma}$ is the present energy density in radiation (we assume $\Omega_{\gamma}=2.471\times 10^{-5}~h^{-2}$). Throughout this work we will take the pivot CMB scale to be $k_{*}=0.05~\mathrm{Mpc^{-1}}$. At this scale, the Hubble parameter can be normalised using the next-to-leading-order formula

$$H_*^2 = \frac{8\pi^2 \epsilon_* \mathcal{P}_{\mathcal{R}}(k_*)}{(1 - \epsilon_* + \frac{C - 3}{8}\sigma_*)^2}.$$
 (16)

where the value $\mathcal{P}_{\mathcal{R}}(k_*) = 2.20 \times 10^{-9}$ is used to normalise the power spectrum of scalar perturbations. Once ϕ_* is known, the values of r and n_s can be calculated using Equation (9).

4. The Generalised Gaussian Model

We can now perform the calculation of reheating effects in an inflation model parametrized by

$$\mathcal{H}(\phi) \propto e^{-(\alpha\phi)^n}, \quad \alpha > 0.$$
 (17)

We shall refer to this model as the Generalised Gaussian (GG) model.

In this model, n is an even positive integer, so that $\mathcal{H}(\phi)$ is an increasing function along the branch $\phi < 0$ (which is not problematic due to the even symmetry of \mathcal{H} and the $t \to -t$ transformation). It is also possible to extend the range of n to any positive real number by performing the symmetrization $\mathcal{H} \propto \exp\left(-\left(\alpha|\phi|\right)^n\right)$. Inflation ends at the maximum point $\phi = 0$.

The Gaussian case n=2 is remarkable because, as shown in [11], it gives essentially the same predictions in the n_s -r plane as those from the well-known power-law (monomial) models $V(\phi) \propto \phi^k$, where k is related to the GG model parameter α by:

$$k = \frac{1}{2\alpha^2}. (18)$$

In fact, this is no coincidence: the inflaton potential for n = 2 does in fact reduce to the power-law form to a very good approximation, as we shall see shortly.

4.1. The Potential for n = 2

It is instructive to see what the potentials for the GG models look like. Figure 1 shows the potentials $V(\phi)$ for n=4,6,8 for a fixed value of $\alpha=1$, obtained numerically by following Equation (3).

Universe 2018, 4, 77 6 of 14

These potentials are all consistent with Planck's 2σ constraints in the n_s -r plane. Evidently these potentials are plateaus of increasing steepness. We note the generic preference of observational data for plateau-like models [30–32].

The potential for the case n = 2 can in fact be obtained analytically. Following the flowchart, we obtain

$$V(\phi) \propto (3 - \beta^2) \beta^{-k} e^{k(1 - \beta^2)/2},$$
where
$$\beta = \sqrt{2} \alpha^2 \phi + \sqrt{2\alpha^4 \phi^2 + 1},$$

$$k = \frac{1}{2\alpha^2},$$
(19)

valid for $\phi \leq 0$.

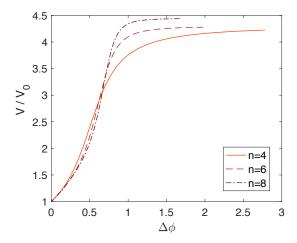


Figure 1. The inflaton potential $V(\phi)/V(0)$ for the Generalised Gaussian model $\mathscr{H} \propto \exp(-\phi^n)$, with n=4,6,8. On each curve, the bottom left corner marks the end of inflation at $\phi=0$. All these potentials are consistent with Planck's constraints in the (n_s,r) plane.

This complicated potential has a very simple first-order approximation. We note that since $\phi \le 0$, β is a small, positive number. Therefore,

$$V(\phi) \sim \beta^{-k}$$

Furthermore,

$$\beta^{-1} = -\sqrt{2}\alpha^2\phi + \sqrt{2\alpha^4\phi^2 + 1},$$

so, to lowest order in ϕ ,

$$V(\phi) \sim \phi^k$$
, (20)

which is simply the power-law potential. This proof strengthens the result in [11] in which we showed that the predictions in the n_s -r plane for the Gaussian $\mathcal{H}(\phi)$ coincide what those of the power-law potentials.

4.2. The Potential for n > 2

For n > 2, the potentials shown in Figure 1 can be expressed as

Universe 2018, 4, 77 7 of 14

$$V(\phi) \propto (3 - \beta^2) \exp |\mathcal{I}|,$$
 (21)

where
$$\beta \equiv -x + \sqrt{x^2 + 1}$$
, (22)

$$x \equiv -\frac{n}{\sqrt{2}} \alpha^n \phi^{n-1},$$

$$\mathcal{I} \equiv \int_0^{\phi} \beta(\phi) \, d\phi.$$
(23)

If n is an even integer, then β is a small positive number converging to zero for a sufficiently large n. This suggests that $V(\phi)$ is a plateau of increasing flatness as n increases.

If n is large, an interesting limit can be observed if we introduce the bijective transformation $x = \sinh X$. We see from Equation (22) that

$$\beta = -\sinh X + \cosh X = e^{-X} \approx \frac{1}{e^X + e^{-X}} = \frac{1}{2} \operatorname{sech} X,$$

in the limit that X (or x) is large. For instance, this limit could arise when $\alpha > 1$ and n is large. This limit gives

$$V(X) \propto 3 - \beta^2 \approx V_0 + V_1 \tanh^2 X. \tag{24}$$

This corresponds to the potential for the α -attractor 'T-model', which are also plateaus of increasing flatness [33,34].

5. Results

5.1. n_s and r

Figure 2 shows the results obtained when the GG model is analysed in the n_s -r plane. The block of four panels on the left shows the predictions for n=2 (i.e., power- law potentials), and the panels on the right are for n=4. Each panel corresponds to different reheating temperature, namely, $T_{\rm reh}=1,10^5,10^{10}$ and 10^{15} GeV. In each panel, there are 4 lines corresponding to the values of the mean equation of state $\bar{w}=-1/3,0,0.25$ and 1 (from left to right, as indicated in the figure). On each line, the value of α is varied. As α increases, r decreases towards zero, so that Planck's constraints currently rule out $\alpha \ll 1$.

We observe that, firstly, the predictions of the GG models in this plane tend to spread out more at lower reheating temperatures. The four lines converge at $T_{\rm reh} \sim 10^{15}$ GeV, where reheating is instantaneous. This is because, if reheating takes no time at all, the value of \bar{w} during reheating becomes irrelevant.

We also see that increasing n from 2 to 4 (or higher) displaces the lines to the left. This is in fact a generic behaviour that we observe in the GG models: higher-order GG models can be thought of as a shift in the power-law predictions towards the observationally viable region.

Universe 2018, 4, 77 8 of 14

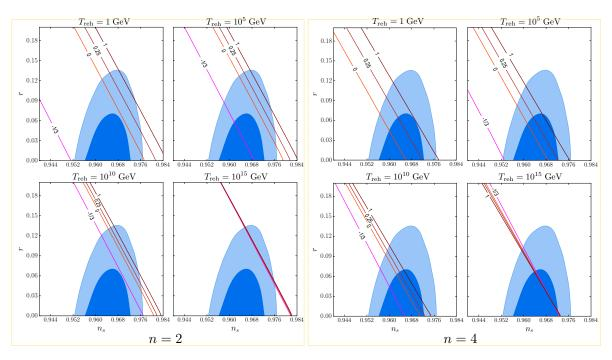


Figure 2. Predictions in the n_s -r plane for the Generalised Gaussian Model (17) with n=2 (left block of four panels) and n=4. Each block contains four panels for reheating temperatures $T_{\rm reh}=1-10^{15}$ GeV. In each panel, the lines show predictions for the reheating equation of state $\bar{w}=-1/3,0,0.25$ and 1. On each line, as the model parameter α is varied from small to large, r decreases steadily towards zero. See Section 5.1 for discussion.

5.2. Reheating Temperature

Figure 3 shows the effect of varying $T_{\rm reh}$ on the value of n_s for the GG model with n=4,6,8. The physically interesting range of $T_{\rm reh}$ is from a few MeV (the lowest reheating temperature allowed by data) to around $\sim 10^{15}$ GeV where instantaneous reheating occurs, and the lines intersect as before.

We note that the case n = 2 (power law) has been previously studied in detail in [23,24], and since we were able to reproduce their results with excellent agreement, we do not present this case here.

The shaded region is the 2σ constrain on n_s from Planck ($n_s = 0.9645 \pm 0.0098$). We chose $\alpha = 1$ in all these models, which are consistent with Planck's constraints on r.

We observe a shift towards the left in all the curves as n increases, meaning that the higher-order GG models are able to accommodate a wide range of reheating temperatures, even for $\bar{w}=1$. Furthermore, instantaneous reheating becomes observationally viable with n>2, even though it has been ruled out for power-law potentials (these models produce too high a value of r, as previously observed in [24]). We also note that the intersection point (corresponding to the energy scale at the end of inflation) moves slightly to lower temperatures with increasing n.

At the lower end of the reheating-temperature scale, we observe that higher-order GG models can comfortably accommodate low reheating temperature of order \sim MeV, which will have interesting consequences for dark-matter production in the early Universe [28,35]. The only exception is in the extreme case $\bar{w} = -1/3$, in which case $T_{\rm reh}$ must be at least $\sim 10^6$ – 10^7 GeV.

Universe 2018, 4, 77 9 of 14

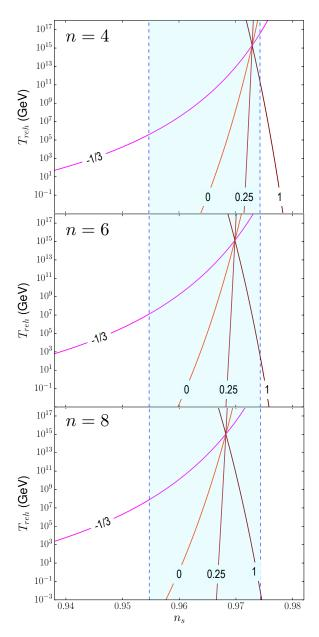


Figure 3. Predictions in the n_s - $T_{\rm reh}$ plane for the Generalised Gaussian Model (17) with n=4,6,8, with $\alpha=1$. The shaded region shows Planck's 2σ constraint on n_s . The curves intersect where reheating would occur instantaneously.

5.3. Primordial Gravitational Waves at 1 Hz

With the celebrated detections of gravitational waves from binary systems by LIGO [36], the hunt for gravitational waves is now progressing at a more fervid pace than ever. The most tantalising goal for the next generation of space-based laser interferometers such as BBO [2] and DECIGO [3] is the direct detection of a stochastic background of primordial gravitational waves, which would be a highly convincing evidence for an inflationary event in the early Universe (barring other exotic possibilities [37]). These space-based interferometry have been proposed to operate in the optimal frequency window of around 0.1–10 Hz, in contrast with LIGO which focuses on frequencies around 100 Hz. Unfortunately, LISA [1] will not be sensitive to inflationary gravitational waves (at least not in the simplest scenario of canonical single field inflation). See [38–40] for reviews of direct detection of primordial gravitational waves.

Universe 2018, 4, 77 10 of 14

Using the result from our previous work [38], it is straightforward to show that the amplitude of primordial gravitational waves from inflation can be quantified by the dimensionless energy density:

$$\Omega_{\rm gw}(k)h^2 \approx 4.36 \times 10^{-15} \, r \mathcal{J}(k), \tag{25}$$
 where
$$\mathcal{J}(k) \equiv \exp\left(-\sqrt{2} \int_{\phi_*}^{\phi_{\rm gw}} \sqrt{\epsilon} \, \mathrm{d}\phi\right).$$

The upper limit, $\phi_{\rm gw}$, in the integral refers to the field value corresponding to the e-fold number when the mode with wavenumber $k_{\rm gw}$ (or frequency $f=k_{\rm gw}/2\pi$) exited the Hubble radius. Given that the CMB pivot scale exited the Hubble radius at $N=N_*$, it follows that the smaller-scale mode exited the Hubble radius at

$$N(\phi_{\rm gw}) = N_* - \ln\left(\frac{k_{\rm gw}}{k_*}\right) - \int_{\phi_*}^{\phi_{\rm gw}} \sqrt{\frac{\epsilon}{2}} \,\mathrm{d}\phi. \tag{26}$$

Therefore, ϕ_{gw} can be solved numerically from the equation:

$$\int_{\phi_{\text{gw}}}^{\phi_{\text{end}}} \frac{1}{\sqrt{2\epsilon}} \, d\phi - \ln\left(\frac{k_{\text{gw}}}{k_*}\right) - \int_{\phi_*}^{\phi_{\text{gw}}} \sqrt{\frac{\epsilon}{2}} \, d\phi = 0.$$
 (27)

 $\Omega_{\rm gw}h^2$, $n_{\rm s}$ and r can therefore be calculated on scale $k_{\rm gw}$. Please note that the last term in (27) is a small correction which accounts for deviation from H= constant between $\phi_{\rm gw}$ and ϕ_* . It is almost negligible in the GG model in comparison with the other terms.

Figure 4 shows $\Omega_{\rm gw}h^2$ measured at 1 Hz plotted against n_s , for the GG model with n=4 and 8, and $T_{\rm reh}=1$ and 10^{10} GeV. On each line, α is varied, with $\Omega_{\rm gw}h^2\to 0$ as α increases. The thick portion of each line corresponds to the α values which give r<0.07, corresponding to the BICEP+Planck joint constraint [41].

As before, we observe the shift of the curves to the left as n increases, and the clustering of lines as T_{reh} increases.

Increasing the value of \bar{w} also increases the gravitational wave amplitude. However, increasing $T_{\rm reh}$ could either increase or decrease $\Omega_{\rm gw}h^2$.

Generally, the GG models are able to produce primordial gravitational waves with amplitude as large as $\Omega_{\rm gw}h^2\sim 10^{-16}$. Such models are typically the least 'plateau-like' and they will be the first to be ruled out by BBO/DECIGO, which, interestingly, will probe the turnover region of these curves. The steep plunge in these curves correspond to very flat plateau-like potentials. We can therefore deduce that for such potentials, an upper bound on $\Omega_{\rm gw}$ and a tightened limit on n_s will be effective in constraining \bar{w} .

Figure 5 shows $\Omega_{\rm gw}h^2$ for the same models but plotted against r. The dashed vertical line in each panel shows the current upper bound r < 0.07. Unlike the n_s - $\Omega_{\rm gw}h^2$ plane, the curves in this plane are highly insensitive to changes in \bar{w} and $T_{\rm reh}$. Future B-mode constraints will place a stricter upper bound on r, and will essentially rule out any deviation from the slow-roll linear relationship $\Omega_{\rm gw} \propto r$. This is because the potential for the GG models remain essentially flat between $\phi_{\rm gw}$ and ϕ_* , especially for higher values of n.

In summary, the limits on $\Omega_{\rm gw}h^2$ from future gravitational-wave experiments will be able to rule out the least plateau-like models in the GG family, and provide an upper bound for the equation of state \bar{w} . Extreme values of the reheating parameters \bar{w} and $T_{\rm reh}$ are also likely to be ruled out especially when combined with the constraint on n_s .

Universe **2018**, 4, 77

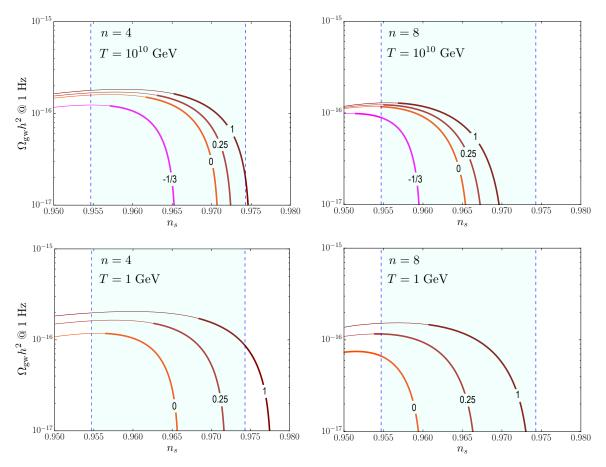


Figure 4. The amplitude of inflationary gravitational waves, $\Omega_{\rm gw}h^2$ measured at 1 Hz (Equation (25)) plotted against n_s , for the GG model with n=4 and 8, and $T_{\rm reh}=1$ and 10^{10} GeV. The shaded region is the 2σ constraint on n_s from Planck. Various curves in each panel correspond to the values of \bar{w} as before. The thick part of each line corresponds to where r<0.07 [41]. In the lower panels, we omit the $\bar{w}=-1/3$ curves as they are already ruled out by the constraint on n_s .

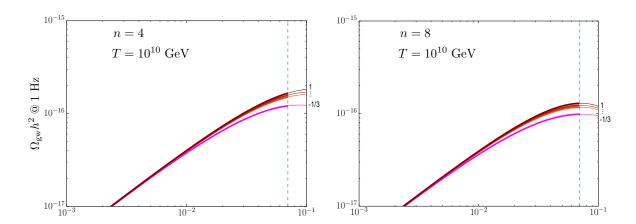


Figure 5. Cont.

Universe 2018, 4, 77 12 of 14

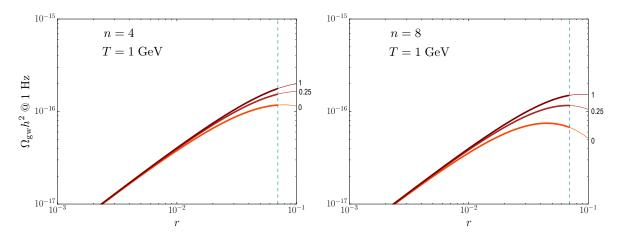


Figure 5. $\Omega_{gw}h^2$ plotted against r for the same models as in Figure 4. The dashed vertical line in each panel shows the current upper bound r < 0.07.

6. Conclusions

We have presented a study of a new family of plateau-like inflation model: the Generalised Gaussian model, its observational predictions and the sensitivity to the conditions during reheating.

The GG models are explicit realisations of plateau-like models preferred by observational data. They are simply constructed from modelling the evolution of the Hubble parameter $\mathscr{H} \equiv aH \propto \exp(-(\alpha\phi)^n)$. We showed that the case n=2 corresponds to the power-law potential $V \propto \phi^k$ with $k=(2\alpha)^{-2}$. With increasing n, the steepness and flatness of the plateaus become enhanced.

In the observationally interesting region in the n_s -r plane, the GG model predicts straight lines (for varying α), just like the power-law potentials. Higher order models preserve the main features of the power-law predictions but laterally shift them into the observationally viable region. Hence, the GG models present an easy way to produce observationally-consistent inflation models, including those with large tensor amplitudes. Such models are prime candidates that will be targeted by the next generation of B-mode experiments such as COrE [4,5] and LiteBIRD [6].

The reheating analysis in the n_s -r plane shows that at low reheating temperatures, extremely low values of the mean equation of state \bar{w} are already ruled out thanks to the tight constraint on n_s (this conclusion applies to all n). For \bar{w} in the plausible theoretically range (0–0.25), higher-order GG models are able to maintain reheating at a huge range of temperatures from a few MeV to $\sim 10^{15}$ GeV, where reheating occurs instantaneously. We noted that instantaneous reheating is ruled for power-law potentials, but the GG model comfortably allows for this.

In addition, we calculated the amplitude of stochastic gravitational waves in the GG models and found interesting results when $\Omega_{\rm gw}h^2$ is plotted against $n_{\rm s}$ (assuming the direct-detection frequency of 1 Hz). Larger values of \bar{w} result in larger $\Omega_{\rm gw}h^2$. We also found that the curves have a characteristic turnover which will be accessible by post-LISA laser interferometers such as BBO and DECIGO. Combining gravitational waves, tensor modes and $n_{\rm s}$ constraints will result in ruling out the least plateau-like potentials, while placing tighter limits on reheating physics. If the inflationary potential is extremely flat, then an upper bound on $\Omega_{\rm gw}$ and a tight limit on $n_{\rm s}$ will be effective in constraining \bar{w} .

The analysis presented in this work is easy to generalise to other models of $\mathcal{H}(\phi)$. It would be interesting to place constraints on the shape of $\mathcal{H}(\phi)$ currently allowed by data. Other surprising correspondences between $\mathcal{H}(\phi)$ and $V(\phi)$ may emerge from our future investigation.

Funding: This research received no external funding.

Acknowledgments: I am grateful to the organisers of COSMO'17 conference in Paris where part of this work was presented and helpful comments were received.

Conflicts of Interest: The authors declare no conflict of interest.

Universe 2018, 4, 77 13 of 14

References

- 1. Available online: https://www.elisascience.org (accessed on 29 June 2018).
- 2. Corbin, V.; Cornish, N.J. Detecting the cosmic gravitational wave background with the Big Bang Observer. *Class. Quantum Gravity* **2006**, 23, 2435–2446. [CrossRef]
- 3. Available online: http://tamago.mtk.nao.ac.jp/decigo/index_E.html (accessed on 29 June 2018).
- 4. COrE Collaboration. COrE (Cosmic Origins Explorer) a White Paper. arXiv 2011, arXiv:1102.2181.
- 5. CORE Collaboration. Exploring Cosmic Origins with CORE: Inflation. arXiv 2016, arXiv:1612.08270.
- 6. Available online: http://litebird.jp/eng (accessed on 29 June 2018).
- 7. Leach, S.M.; Liddle, A.R. Inflationary perturbations near horizon crossing. *Phys. Rev. D* **2001**, *63*, 043508. [CrossRef]
- 8. Kofman, L.; Linde, A.; Starobinsky, A.A. Reheating after inflation. *Phys. Rev. Lett.* **1994**, 73, 3195–3198. [CrossRef] [PubMed]
- 9. Allahverdi, R.; Brandenberger, R.; Cyr-Racine, F.Y.; Mazumdar, A. Reheating in Inflationary Cosmology: Theory and Applications. *Annu. Rev. Nucl. Part. Sci.* **2010**, *60*, 27–51. [CrossRef]
- 10. Bassett, B.A.; Tsujikawa, S.; Wands, D. Inflation dynamics and reheating. *Rev. Mod. Phys.* **2006**, *78*, 537–589. [CrossRef]
- 11. Chongchitnan, S. Inflation model building with an accurate measure of e-folding. *Phys. Rev. D* **2016**, 94, 043526. [CrossRef]
- 12. Planck Collaboration. Planck 2015 results. XIII. Cosmological parameters. Astron. Astrophys. 2016, 594, A13.
- 13. Liddle, A.R.; Parsons, P.; Barrow, J.D. Formalising the Slow-Roll Approximation in Inflation. *Phys. Rev. D* **1994**, *50*, 7222–7232. [CrossRef]
- 14. Lidsey, J.E.; Liddle, A.R.; Kolb, E.W.; Copeland, E.J.; Barreiro, T.; Abney, M. Reconstructing the Inflaton Potential—An Overview. *Rev. Mod. Phys.* **1997**, *69*, 373–410. [CrossRef]
- 15. Chongchitnan, S.; Efstathiou, G. Dynamics of the Inflationary Flow Equations. *Phys. Rev. D* **2005**, 72, 083520. [CrossRef]
- 16. Coone, D.; Roest, D.; Vennin, V. The Hubble flow of plateau inflation. *J. Cosmol. Astropart. Phys.* **2015**, 2015, 010. [CrossRef]
- 17. Chongchitnan, S. Inflationary e-folding and the implications for gravitational-wave detection. *arXiv* **2017**, arXiv:1705.02712.
- 18. Chongchitnan, S.; Efstathiou, G. Accuracy of slow-roll formulae for inflationary perturbations: implications for primordial black hole formation. *J. Cosmol. Astropart. Phys.* **2007**, 2007, 011. [CrossRef]
- 19. Adams, J.; Cresswell, B.; Easther, R. Inflationary perturbations from a potential with a step. *Phys. Rev. D* **2001**, *64*, 123514. [CrossRef]
- 20. Ashoorioon, A.; van de Bruck, C.; Millington, P.; Vu, S. Effect of transitions in the Planck mass during inflation on primordial power spectra. *Phys. Rev. D* **2014**, *90*, 103515. [CrossRef]
- 21. Martin, J.; Ringeval, C. First CMB constraints on the inflationary reheating temperature. *Phys. Rev. D* **2010**, 82, 023511. [CrossRef]
- 22. Martin, J.; Ringeval, C.; Vennin, V. Encyclopædia Inflationaris. Phys. Dark Universe 2014, 5, 75–235. [CrossRef]
- 23. Muñoz, J.B.; Kamionkowski, M. Equation-of-state parameter for reheating. *Phys. Rev. D* **2015**, *91*, 043521. [CrossRef]
- 24. Rehagen, T.; Gelmini, G.B. Low reheating temperatures in monomial and binomial inflationary models. *J. Cosmol. Astropart. Phys.* **2015**, 2015, 039. [CrossRef]
- 25. Ringeval, C.; Suyama, T.; Yokoyama, J. Magneto-reheating constraints from curvature perturbations. *J. Cosmol. Astropart. Phys.* **2013**, 2013, 020. [CrossRef]
- 26. Kolb, E.W.; Turner, M.S. The Early Universe. *Front. Phys.* **1990**, *69*, 1–547.
- 27. De Salas, P.F.; Lattanzi, M.; Mangano, G.; Miele, G.; Pastor, S.; Pisanti, O. Bounds on very low reheating scenarios after Planck. *Phys. Rev. D* **2015**, 92, 123534. [CrossRef]
- 28. Choi, K.Y.; Takahashi, T. A new bound on the low reheating temperature with dark matter. *arXiv* **2017**, arXiv:1705.01200.
- 29. Podolsky, D.; Felder, G.N.; Kofman, L.; Peloso, M. Equation of state and beginning of thermalization after preheating. *Phys. Rev. D* **2006**, *73*, 023501. [CrossRef]
- 30. Planck Collaboration. Planck 2015 results. XX. Constraints on inflation. Astron. Astrophys. 2016, 594, A20.

Universe 2018, 4, 77 14 of 14

31. Ijjas, A.; Steinhardt, P.J.; Loeb, A. Inflationary paradigm in trouble after Planck2013. *Phys. Lett. B* **2013**, 723, 261–266. [CrossRef]

- 32. Guth, A.H.; Kaiser, D.I.; Nomura, Y. Inflationary paradigm after Planck 2013. *Phys. Lett. B* **2014**, 733, 112–119. [CrossRef]
- 33. Carrasco, J.J.M.; Kallosh, R.; Linde, A. *α*-attractors: Planck, LHC and dark energy. *J. High Energy Phys.* **2015**, 2015, 147. [CrossRef]
- 34. Kallosh, R.; Linde, A.; Roest, D. Superconformal inflationary *α*-attractors. *J. High Energy Phys.* **2013**, 2013, 198. [CrossRef]
- 35. Gelmini, G.; Palomares-Ruiz, S.; Pascoli, S. Low Reheating Temperature and the Visible Sterile Neutrino. *Phys. Rev. Lett.* **2004**, *93*, 081302. [CrossRef] [PubMed]
- 36. Available online: https://www.ligo.caltech.edu (accessed on 29 June 2018).
- 37. Brandenberger, R.; Peter, P. Bouncing Cosmologies: Progress and Problems. *Found. Phys.* **2017**, 47, 797–850. [CrossRef]
- 38. Chongchitnan, S.; Efstathiou, G. Prospects for direct detection of primordial gravitational waves. *Phys. Rev. D* **2006**, 73, 083511. [CrossRef]
- 39. Buonanno, A.; Sathyaprakash, B.S. Sources of Gravitational Waves: Theory and Observations. *arXiv* **2014**, arXiv:1410.7832.
- 40. Chiara Guzzetti, M.; Bartolo, N.; Liguori, M.; Matarrese, S. Gravitational waves from inflation. *arXiv* **2016**, arXiv:1605.01615.
- 41. BICEP2 Collaboration; Keck Array Collaboration. Improved Constraints on Cosmology and Foregrounds from BICEP2 and Keck Array Cosmic Microwave Background Data with Inclusion of 95 GHz Band. *Phys. Rev. Lett.* **2016**, *116*, 031302.



 \odot 2018 by the author. Licensee MDPI, Basel, Switzerland. This article is an open access article distributed under the terms and conditions of the Creative Commons Attribution (CC BY) license (http://creativecommons.org/licenses/by/4.0/).