

Citation: Davies JM, Sleeman KE, Leniz J, Wilson R, Higginson IJ, Verne J, et al. (2019) Socioeconomic position and use of healthcare in the last year of life: A systematic review and metaanalysis. PLoS Med 16(4): e1002782. https://doi. org/10.1371/journal.pmed.1002782

Academic Editor: Holly Gwen Prigerson, Weill Cornell Medical College, UNITED STATES

Received: October 9, 2018

Accepted: March 14, 2019

Published: April 23, 2019

Copyright: © 2019 Davies et al. This is an open access article distributed under the terms of the Creative Commons Attribution License, which permits unrestricted use, distribution, and reproduction in any medium, provided the original author and source are credited.

Data Availability Statement: All relevant data are within the manuscript and its Supporting Information files.

Funding: JMD is supported by a Research Training Fellowship from The Dunhill Medical Trust (RTF74/ 0116); //dunhillmedical.org.uk/. KES is supported by a National Institute for Health Research (NIHR) Clinician Scientist Fellowship (CS-2015-15-005); nihr.ac.uk. MM is supported by a National Institute for Health Research (NIHR) Career Development Fellowship (CDF-2017-009); nihr.ac.uk. IJH holds RESEARCH ARTICLE

Socioeconomic position and use of healthcare in the last year of life: A systematic review and meta-analysis

Joanna M. Davies^{1*}, Katherine E. Sleeman¹, Javiera Leniz¹, Rebecca Wilson¹, Irene J. Higginson¹, Julia Verne², Matthew Maddocks¹, Fliss E. M. Murtagh^{1,3}

1 Cicely Saunders Institute of Palliative Care, Policy and Rehabilitation, King's College London, London, United Kingdom, 2 Health Intelligence, Public Health England, Bristol, United Kingdom, 3 Wolfson Palliative Care Research Centre, Hull York Medical School, University of Hull, Hull, United Kingdom

* joannamariedavies@kcl.ac.uk

Abstract

Background

Low socioeconomic position (SEP) is recognized as a risk factor for worse health outcomes. How socioeconomic factors influence end-of-life care, and the magnitude of their effect, is not understood. This review aimed to synthesise and quantify the associations between measures of SEP and use of healthcare in the last year of life.

Methods and findings

MEDLINE, EMBASE, PsycINFO, CINAHL, and ASSIA databases were searched without language restrictions from inception to 1 February 2019. We included empirical observational studies from high-income countries reporting an association between SEP (e.g., income, education, occupation, private medical insurance status, housing tenure, housing quality, or area-based deprivation) and place of death, plus use of acute care, specialist and nonspecialist end-of-life care, advance care planning, and quality of care in the last year of life. Methodological quality was evaluated using the Newcastle-Ottawa Quality Assessment Scale (NOS). The overall strength and direction of associations was summarised, and where sufficient comparable data were available, adjusted odds ratios (ORs) were pooled and dose-response meta-regression performed.

A total of 209 studies were included (mean NOS quality score of 4.8); 112 high- to medium-quality observational studies were used in the meta-synthesis and meta-analysis (53.5% from North America, 31.0% from Europe, 8.5% from Australia, and 7.0% from Asia). Compared to people living in the least deprived neighbourhoods, people living in the most deprived neighbourhoods were more likely to die in hospital versus home (OR 1.30, 95% CI 1.23–1.38, p < 0.001), to receive acute hospital-based care in the last 3 months of life (OR 1.16, 95% CI 1.08–1.25, p < 0.001), and to not receive specialist palliative care (OR 1.13, 95% CI 1.07–1.19, p < 0.001). For every quintile increase in area deprivation, hospital versus home death was more likely (OR 1.07, 95% CI 1.05–1.08, p < 0.001), and not receiving specialist palliative care was more likely (OR 1.03, 95% CI 1.02–1.05, p < 0.001). Compared



an NIHR Emeritus Senior Investigator Award; nihr. ac.uk. This work was supported by the NIHR Collaboration for Leadership in Applied Health Research and Care (CLAHRC) South London at King's College Hospital NHS Foundation Trust. The funders had no role in the study design, data collection and analysis, decision to publish, or preparation of the manuscript.

Competing interests: The authors have declared that no competing interests exist.

Abbreviations: LTC, long-term care; NOS, Newcastle-Ottawa Quality Assessment Scale; OR, odds ratio; PRISMA, Preferred Reporting Items for Systematic Reviews and Meta-Analyses; RR, risk ratio; SEP, socioeconomic position. to the most educated (qualifications or years of education completed), the least educated people were more likely to not receive specialist palliative care (OR 1.26, 95% Cl 1.07–1.49, p = 0.005).

The observational nature of the studies included and the focus on high-income countries limit the conclusions of this review.

Conclusions

In high-income countries, low SEP is a risk factor for hospital death as well as other indicators of potentially poor-quality end-of-life care, with evidence of a dose response indicating that inequality persists across the social stratum. These findings should stimulate widespread efforts to reduce socioeconomic inequality towards the end of life.

Author summary

Why was this study done?

- Social inequality in health is a global phenomenon; people with lower socioeconomic position (SEP) experience earlier onset of disease and have reduced life expectancy.
- Studies have identified low SEP as a risk factor for worse care at the end of life, and several socioeconomic factors have been identified as determinants of care towards the end of life.
- Despite growing recognition, no empirical synthesis of evidence exists to support efforts to reduce socioeconomic inequality at the end of life.

What did the researchers do and find?

- We carried out a systematic review of studies that reported an association between a measure of SEP (including income, education, occupation, private medical insurance status, housing tenure, housing quality, or area-based deprivation) and healthcare received by adults in their last year of life (including place of death, use of acute care, use of specialist palliative care, use of nonspecialist end-of-life care, use of advance care planning, or quality of care) in high-income countries.
- A total of 209 studies were included in the review; we found consistent evidence that low SEP increases the odds of hospital versus home death and of using acute care services in the last 3 months of life and reduces the odds of using specialist palliative care in the last year of life.
- We also found that measurement of SEP in this field is dominated by measures of area deprivation and education, and justification for choice of SEP measure(s) is often inadequately described.

What do these findings mean?

- We have found consistent evidence of socioeconomic inequality in the care received by people towards the end of life, in that people with lower SEP are more likely to experience worse care.
- We must now make further efforts to reduce this inequality.
- We recommend the following: that all research on care received towards the end of life should attempt to account for SEP, end-of-life care interventions should be analysed for their different effects across the social strata, and the planning and provision of end-of-life care services should consider SEP in local populations.

Introduction

Social inequality in health status, access to, and quality of healthcare is a global phenomenon [1]. For example, in the United Kingdom, people living in the most deprived neighbourhoods (measured using the Index of Multiple Deprivation at Lower Layer Super Output Area Level) have a life expectancy up to 7 years shorter, and experience the onset of disease and disability as much as 17 years earlier, than people living in the least deprived neighbourhoods [2]. Explanations for the social determinants of health emphasise the cumulative effect of events throughout the life course on health outcomes later in life [3]. Structural (policy and culture), individual (material, behavioural, and psychosocial), and health-system factors all contribute to health inequality [3].

In high-income countries, proposed population-level quality indicators for end-of-life care include receipt of specialist palliative care, hospital admissions in the last months of life, emergency department attendance in the last months of life, and whether people are supported to be cared for in their usual place of residence rather than in hospital [4]. In Canada, the United States, and the UK, lower socioeconomic position (SEP; measured through neighbourhood deprivation) is associated with increased risk of death in hospital rather than in the community [5–7] and more emergency admissions in the last months of life [8,9]. In the UK, improvements in where people die—with fewer people dying in hospital and more at home or in hospice—have been significantly greater for those who are least deprived [10,11]. In terms of hospice deaths, the gap between the least and most deprived grew by 25% between 1993–1997 and 2008–2012 [11].

At the end of life, even within systems of universal coverage, people with limited resources generally have more complex clinical needs [12] and are less able to support their own care at home [13]. More socioeconomically deprived people may also have poor access to and knowl-edge of services and/or communicate their care preferences less [13–15]. One consequence of rapid population ageing is the rising numbers of deaths; globally, deaths will increase from 57 million in 2015 to 70 million over the next 15 years [16]. Social inequality in health, including at the end of life, is likely to be exacerbated by the ageing population.

While measures of SEP are commonly included as covariates in studies about end-of-life care, there is considerable variation in what is measured and how. Information on social inequality at the end of life has not been systematically summarised, including on the magnitude of effect of SEP on outcomes. This limits our understanding of how SEP relates to end-of-life care, as well as the incorporation of SEP into quality evaluations and service delivery plans.

The aim of this review is to systematically identify, synthesise, and quantify existing evidence on the association between SEP and use of healthcare in the last year of life—including place of death, use of acute care use, use of specialist palliative care and nonspecialist end-oflife care, use of advance care planning, and quality of care—and to report how SEP has been measured within this literature.

Methods

The protocol was registered (CRD42017055686) with PROSPERO, the international prospective register of systematic reviews [17], and the study was conducted and reported following the Preferred Reporting Items for Systematic Reviews and Meta-Analyses (PRISMA) statement (S1 PRISMA Checklist) [18] and MOOSE [19] guidelines for meta-analysis and systematic reviews of observational studies. Ethical approval was not required for this review.

Search strategy

The following databases were searched from inception to 1 February 2019: MEDLINE, MEDLINE in process, EMBASE, PsycINFO, CINAHL, and ASSIA. Search terms including subject headings and free-text words were developed in MEDLINE and then adapted for other databases (S1 Text). Key papers identified from reviews by Henson (2015) [20–24] and Gomes (2006) [7,25–29], as well as prior knowledge [30–34], were used to refine the search terms. Consultation with the review team (FM, MM, KS, and IH) provided expert advice to identify missing papers and relevant reviews [35–47], the reference lists of which were searched manually. No language restrictions were applied, non–English-language papers were assessed for inclusion, and data were extracted by a native speaker. Grey literature and thesis and conference abstracts were included, and requests for additional data were made to authors by email.

Study inclusion criteria

We included empirical observational studies reporting an association between SEP and healthcare received by adults (\geq 18 years old) in the last year of life. Studies were restricted to those from high-income countries to limit contextual differences in the availability of services and strengthen assumptions made about preferable service-use outcomes [48]. Studies were included if they met the following criteria.

- Participants were adults with malignant and nonmalignant advanced or incurable illness in community or inpatient settings receiving or not receiving specialist palliative care, and at least 80% of the sample were in the last year of life (based on date of death or clinical prognosis).
- An indicator of SEP was reported, such as income, education, occupation, private medical insurance status, housing tenure, housing quality, or area-based deprivation. Race and ethnicity are conceptually separate constructs than that of SEP and beyond the scope of this review [49,50].
- At least one of the following comprehensive set of outcomes was reported: place of death, acute care admission, use of specialist palliative care, use of nonspecialist end-of-life care, use of advance care planning, or quality of care. Outcomes were selected based on prior knowledge of availability within the literature. Patient-reported or patient-centred outcome measures were included as indicators of quality of care [51,52].

• The study design was empirical and observational, either prospective or retrospective; experimental, qualitative, or case-study designs were not suited to the review aims and were excluded. Area-level studies, in which the unit of analysis was not individuals, were also excluded.

Study selection

Study selection and de-duplication was managed in EndNote X8 (Clarivate Analytics, Philadelphia, PA) (JD). Titles and abstracts retrieved from the electronic database and reference list searches were first screened, and then full texts of potentially eligible studies were sourced and reviewed independently by 2 authors (JD plus MM, JL, or RW). Disagreement was resolved through discussion with a third author (KS). Multiple studies based on the same sample of individuals were treated as duplicates; inclusion was prioritised based on larger sample size and study quality.

Quality evaluation and grading of evidence

Study quality was evaluated using the Newcastle-Ottawa Quality Assessment Scale (NOS) [53], a 9-item measure developed for observational studies with a focus on sample representativeness, data quality, and appropriateness of analysis. Aligned with the aims of this review, representativeness of the exposed cohort (NOS item 1 'selection') was judged to be of high quality if the sample reflected the socioeconomic strata in the country of origin. On this basis, national population-based or nationally representative samples not restricted by demographics, diagnosis, or geography were considered to have a low sampling bias and be of the highest quality. Studies that adjusted for confounders—thus limiting bias—were also of higher quality, with age and sex being the factors considered most important to control for (NOS item 5 'comparability'). Appraisal of articles was carried out independently by two authors (JD and MM), with disagreement resolved through discussion. The overall strength of the evidence and the direction of the association between SEP exposures and outcomes were graded using an adaptation of a previously established algorithm (Fig 1) [54], taking into account 3 key elements important for grading studies—quality, quantity, and consistency [55].

Data extraction

A piloted data extraction form was used to extract relevant information from included studies. Data items included study characteristics, sample characteristics, type of SEP measure used, and adjusted estimates. Data were extracted by one author (JD), and then two authors (JL and RW) independently checked a 20% sample for accuracy; errors were verified through discussion and were corrected.

Most studies reported adjusted odds ratios (ORs). For studies reporting risk ratios (RRs), when possible, an OR was derived as a function of the RR, proportion of cases, and proportion of exposed [56]. Most studies treated SEP exposures as categorical. Some studies treated SEP exposures as numerical or ordinal, reporting a single effect size for a unit change in the exposure. Those based on a numeric scale, e.g., income in US dollars, could not be converted to ORs. Those based on underlying categories were converted by raising the effect size to the number of categories separating the highest and lowest. For example, for a study reporting a unit-change OR of 0.92 going from high to low SEP with 5 categories, the OR for the lowest SEP group was approximated by raising 0.92 to the power of 4 $(0.92 \times 0.92 \times 0.92 \times 0.92 = 0.72)$.

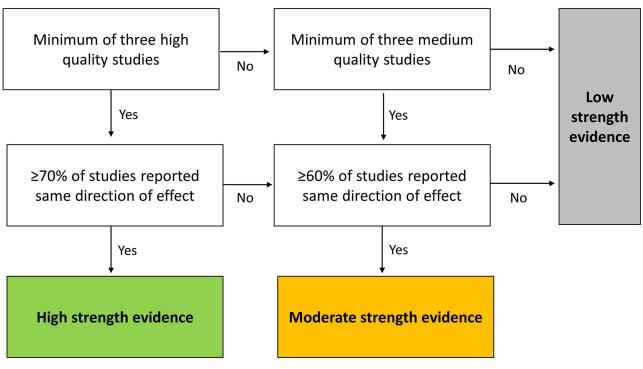


Fig 1. Algorithm for evaluating overall strength of evidence for each combination of SEP exposure and outcome, based on quality, quantity, and consistency of the evidence [54]. High-quality studies were those that had controlled for age and sex in a multivariable analysis and had an NOS score of \geq 7. Medium quality was assigned to studies that had controlled for age and/or sex in a multivariable analysis and had an NOS score of \geq 5, or had not carried out multivariable analysis but had an NOS score of \geq 6. Low-quality studies had no multivariable analysis and an NOS score of \leq 5, or an NOS score of \leq 4. High-strength evidence required \geq 70% agreement about the direction of the exposure outcome association; moderate strength evidence required \geq 60% agreement. NOS, Newcastle-Ottawa Quality Assessment Scale; SEP, socioeconomic position.

https://doi.org/10.1371/journal.pmed.1002782.g001

Synthesis and statistical analysis

Studies were initially grouped according to outcome and exposure categories. To avoid double counting samples, each study contributed no more than once in each category. Within-study duplicates—e.g., if two area-based measures were used—were prioritised based on heterogeneity with other measures. Most outcomes were defined in terms of receipt or not of a service. For place of death, death at home, in hospice, or in long-term care (LTC) was considered favourable compared to death in hospital, in line with evidence on preferences for place of death in high-income countries [57]. SEP measures were described in terms of the average number used across studies; how the measures were constructed as binary, categorical, or continuous variables; and whether they were objective or subjective measures [50].

The meta-analysis was restricted to high- and medium-quality studies (see Fig 1 for definition) that had used multivariable analysis to reduce bias from confounding, and were more likely to be representative of the population social strata from which the study samples were drawn. Following an approach used elsewhere [58,59], the adjusted OR for the lowest versus the highest SEP group was presented. ORs were standardised so that an OR > 1 indicated a pro-high-SEP association. The overall strength and direction of the evidence was summarised using a diagram influenced by an existing design [60,61]. Rules for deriving the strength of evidence are described in the algorithm in Fig 1. Direction was determined by categorising associations as either 'pro-high-SEP' or 'pro-low-SEP'. The interpretation of null effects relies more heavily on sample size, which is not incorporated in the diagram; therefore, following peer review that highlighted this limitation, null effects were not depicted.

For subgroups of exposure and outcome, when enough comparable studies were available presenting OR for categories of SEP exposure, adjusted ORs were pooled using random-effects models. Acute care studies were only pooled if they were about care received in last 3 months of life to reflect established aggressive care definitions [62]. For better comparability, studies about use of nonspecialist end-of-life care were pooled only when the outcome was the receipt of nursing or support worker homecare. High levels of heterogeneity were expected given the observational nature of the studies and variety in measurement of SEP and definition of outcomes; heterogeneity was reported using Higgins' I-squared (I^2) .[63] Studies reporting separate estimates for subgroups of the same sample, by year [64], gender [65], diagnosis [66], or regions within a country [67,68], were pooled prior to meta-analysis with fixed or random effects depending on level of heterogeneity (I^2) . Following peer review that highlighted an inconsistency with the approach taken to other subgroups, studies reporting estimates separately for people living in the community and inpatient locations were also pooled prior to meta-analysis [31,69–72]. We anticipated between-country variations due to cultural differences in end-of-life practices, particularly in Asian countries [73]. For each pooled meta-analysis, a sensitivity analysis was carried out using subgroups by country to explore differences. Further sensitivity analysis examined change in the pooled estimates after each of the studies was removed from the meta-analysis.

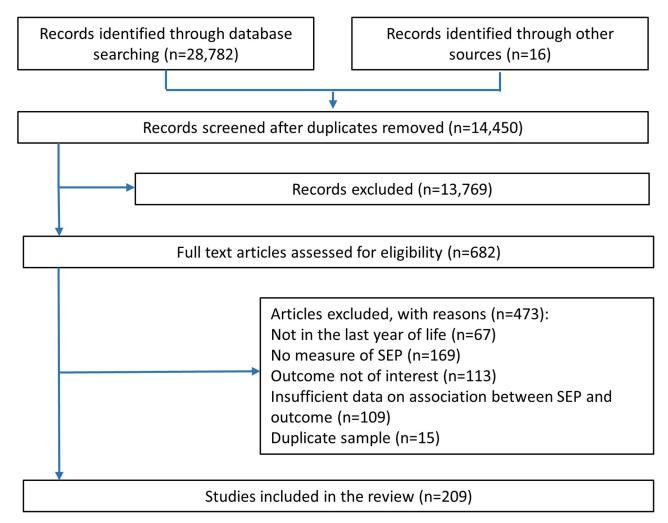
To examine for a dose response for studies that presented data on at least 3 exposure categories, we used a random-effects weighted meta-regression of the log-OR to derive an estimation of the summarised dose response using the glst command in Stata (Stata SE version 13; Stata-Corp, College Station, TX) [74–76]. This approach uses a two-stage generalised least squares model that first estimates the within-study trend and then pools these to give an overall trend estimate [76]. Using the method described by Hamling and colleagues [77], studies were first standardised so that the reference group was always the least deprived. Dose was assigned using the cumulative mean relative rank for each SEP group reported. For example, for area deprivation, if quintile 5 (the least deprived group) accounted for 33% of the sample and quintile 4 accounted for a further 25% of the sample, the mean relative rank for quintile 5 would be 17 and for quintile 4 would be 29 [58]. Dose was then centred for each study so that the dose for the reference group was 0. Doses for all groups (other than the reference group) and the corresponding log-odds were plotted and inspected visually for linearity. For studies reporting multiple estimates for subgroups of the sample, only the largest subgroup was included because of inability to control for dependence.

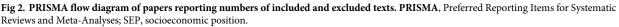
Results

A total of 682 full-text articles were screened for eligibility, of which 209 were included in the review (Fig 2).

Summary of included studies

Of the 209 studies included, 158 (75.6%) used 1 type of SEP measure; the mean number of measures per study was 1.3, and the maximum number was 6 [78]. A total of 273 SEP measurements were reported across 209 studies; these were categorised as area deprivation (29.7%), education (28.9%), income (16.8%), insurance (12.8%), occupation (4.4%), housing (3.3%), social class (3.7%), and literacy (0.4%). Of the 209 studies, 205 (98.1%) used objective measures of SEP, such as self-reported level of education or income, information obtained from administrative records, or area-based deprivation. Four studies [79–82] employed subjective measures sures, all concerning self-rated financial security; 172 (82.3%) studies provided a full or partial description of the SEP measure(s), including referencing the source of the measure,





referencing the wording of the question used, or identifying the data set the SEP measure was contained within. In 27 (12.9%) studies, SEP was the main exposure variable of interest; 12 of these provided theoretical justification for choice of SEP measure.

The mean NOS quality score across all studies was 4.8 (range: 0–10) (see S1 Fig for histogram of scores); 97 (46.4%) of 209 studies were rated low quality, including all 11 studies on quality of care. A complete list of the low-quality studies is provided in S2 Text. The remaining 112 high- and medium-quality studies were included in further synthesis and meta-analysis (Table 1 and S3 Text). Combined, these studies report 142 outcomes of interest: most commonly, place of death (50.7%), then 25.4% on use of specialist palliative, 13.4% on use of acute care services, 7.7% on use of nonspecialist end-of-life care, and 2.8% on use of advance care planning. The majority of data were from the US (34.5%), Canada (19.0%), or Europe (not including the UK) (21.1%); 9.9% were from the UK, 8.5% from Australia, 4.2% from South Korea, 2.1% from Taiwan, and 0.7% from Singapore. Eight full-text non–English-language papers were assessed for eligibility: 2 in Japanese, 1 in German, 1 in Korean, and 3 in Spanish —3 of these were included in the review [83–85]. Data extraction was accurate for 98.1% of items.

	Number of studies reporting each outcome					
	Place of death $(n = 72)^{\odot}$	Acute care (<i>n</i> = 19)	Specialist palliative care (<i>n</i> = 36)	Nonspecialist end-of-life care (<i>n</i> = 11)	Advance care planning (<i>n</i> = 4)	All (n = 142 outcomes, reported in 112 studies)
Type of SEP measure,* <i>n</i> (%)						
Income	7 (8.6)	2 (10.5)	5 (10.9)	1 (8.3)	2 (25.0)	17 (10.2)
Education	27 (33.3)	1 (5.3)	5 (10.9)	2 (16.7)	4 (50.0)	39 (23.5)
Private insurance status	6 (7.4)	2 (10.5)	10 (21.7)	4 (33.3)	1 (12.5)	23 (13.9)
Housing	4 (4.9)	0 (0)	0 (0)	0 (0)	0 (0)	4 (2.4)
Area deprivation	33 (40.7)	14 (73.7)	26 (56.5)	5 (41.7)	1 (12.5)	79 (47.6)
Occupation	4 (4.9)	0 (0)	0 (0)	0 (0)	0 (0)	4 (2.4)
Country/region, n (%)						
UK	11 (15.3)	3 (15.8)	0 (0)	0 (0)	0 (0)	14 (9.9)
Europe	22 (30.6)	1 (5.3)	3 (8.3)	4 (36.4)	0 (0)	30 (21.1)
US	15 (20.8)	5 (26.3)	23 (63.9)	3 (27.3)	3 (75.0)	49 (34.5)
Canada	10 (13.9)	7 (36.8)	6 (16.7)	4 (36.4)	0 (0)	27 (19.0)
Australia	6 (8.3)	2 (10.5)	4 (11.1)	0 (0)	0 (0)	12 (8.5)
Asia	8 (11.1)	1 (5.3)	0 (0)	0 (0)	1 (25.0)	10 (7.0)
Outcomes on cancer						
patients only, n (%)	34 (47.2)	9 (47.4)	22 (61.1)	6 (54.5)	0 (0)	63 (44.4)
Study time period						
(range of years)	1979–2015	1992-2015	1990-2014	1991-2013	1986-2013	1979–2015
Study design, n (%)						
Prospective	2 (2.8)	0 (0)	1 (2.8)	1 (9.1)	0 (0)	4 (2.8)
Retrospective	70 (97.2)	19 (100)	35 (97.2)	10 (90.9)	4 (100)	138 (97.2)

Table 1. Summary of 112 high- and medium-quality studies.

[®]From 64 studies (outcomes on multiple countries presented in the same study are counted separately).

*Within-column totals sum to more than the number of outcomes because each study can report data on multiple SEP exposures.

Abbreviation: SEP, socioeconomic position.

https://doi.org/10.1371/journal.pmed.1002782.t001

Strength and direction of the evidence

Fig 3 depicts a summary of evidence from 112 high- and medium-quality studies. We found strong evidence of a pro-high-SEP association between area deprivation and place of death, i.e., people with lowest SEP versus those with highest SEP are more likely to die in hospital compared to home. There was also moderate evidence of a pro-high-SEP association between area deprivation and use of both acute care and nonspecialist end-of-life care. We found moderate evidence of a pro-high-SEP association between education and advance care planning, as well as between housing quality and place of death. Overall, there was no evidence of pro-low-SEP associations.

Association between area deprivation or education and care received towards the end of life

Figs 4 and 5 display the ORs and 95% CIs for the lowest (most deprived) SEP group compared to the highest (least deprived) SEP group for each study, as well as the pooled ORs using random-effects models. Pooled estimates found that, compared to people living in the least deprived areas, people living in the most deprived areas had an OR of 1.30 for hospital versus

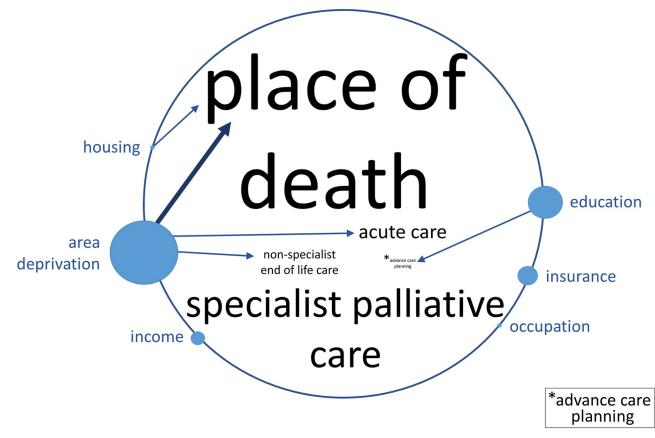


Fig 3. Diagram representing the strength of evidence and direction of association between measures of SEP and use of healthcare in the last year of life. Font size of the outcomes in the centre of the circle, and circle size accompanying the SEP exposures around the circumference, are proportionate to the number of high- and medium-quality studies that the factors were reported in (see S4 Text for underlying numbers and S3 Text for details of studies, outcomes, and exposures). Strength of evidence was determined using the algorithm in Fig 1. A bolder arrow represents strong evidence and a lighter arrow moderate evidence. An arrow from exposure to outcome indicates a pro-high-SEP association such that lowest (compared to highest) SEP was associated with an adverse outcome. There was no evidence of pro-low-SEP associations. Associations with low evidence or with fewer than 4 studies are not depicted. SEP, socioeconomic position.

home death (95% CI 1.23–1.38, p < 0.001), of 1.13 for not receiving specialist palliative care (95% CI 1.07–1.19, p < 0.001), of 1.16 for receiving acute hospital-based care in the last 3 months of life (95% CI 1.08–1.25, p < 0.001), and of 1.09 for not receiving nonspecialist endof-life care (95% CI 0.83-1.43, p = 0.544). Pooled estimates found that, compared to the most educated, the least educated people had an OR of 1.26 for not receiving specialist palliative care (95% CI 1.07–1.49, p = 0.005). Overall, we found no difference between the most educated and the least educated people for odds of hospital versus home death, with an OR of 1.08 (95% CI 0.91–1.27, p < 0.377). However, subgroup analysis by country found the pooled estimate for the South Korean studies to be in the opposite direction to other countries (S2 Fig); after omitting the South Korean studies, the pooled estimate for hospital versus home death for the least educated people compared to the most educated people was significant, with an OR of 1.16 (95% CI 1.12–1.21, p < 0.001). Heterogeneity was high; I^2 was between 80.1% and 99.9% for all of the subgroup analyses—apart from the subgroup for the association between education and use of specialist palliative care ($I^2 = 32.1\%$, p = 0.219). Each of the pooled ORs changed only marginally after omitting successive studies. Dose-response analysis found that, for a 1 quintile (1 unit multiplied by 10, on a 0-50 scale), increase in area deprivation the logodds of dying in hospital versus home increased by 1.07 (95% CI 1.05–1.08, p < 0.001), and

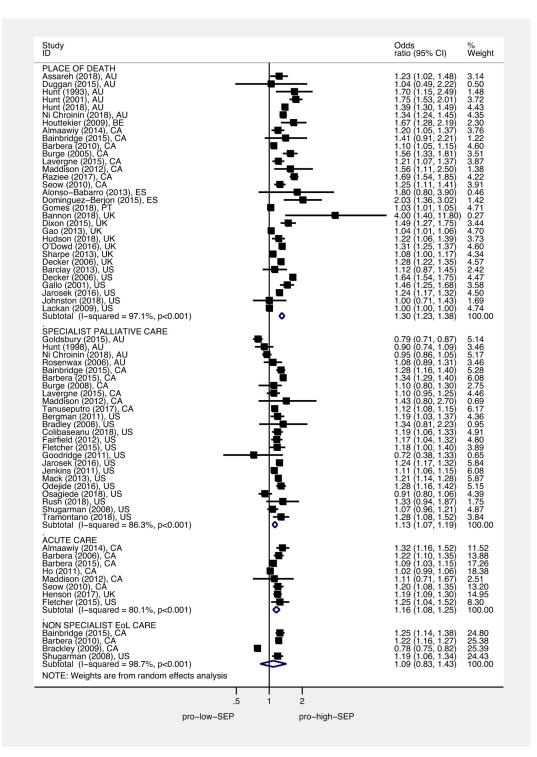


Fig 4. Association between area deprivation and: Place of death, use of acute care, and use of specialist palliative care. Squares show ORs for the most area deprived compared to the least area deprived; diamonds show pooled effects using random-effects models. Place of death (death in hospital versus death at home/hospice/LTC), use of acute care (use of acute services last 3 months of life versus no use), and use of specialist palliative care (not accessing specialist palliative care in the last year of life versus accessing). ORs have been standardised so that >1 indicates that those living in the most deprived areas have higher odds of a worse outcome than those living in the least deprived areas. EoL, end of life; LTC, long-term care; OR, odds ratio; SEP, socioeconomic position.

Study ID	Odds ratio (95% CI)	% Weight
PLACE OF DEATH		
Cohen (2006), BE -	1.41 (1.23, 1.62)	3.58
Cohen (2015), BE -	1.46 (1.28, 1.65)	3.59
Houttekier (2011), BE	0.84 (0.78, 0.92)	3.63
Houttekier (2014), BE	1 .36 (1.22, 1.52)	3.61
Reyniers (2015), BE	0.71 (0.56, 0.91)	3.40
Cohen (2015), CZ	1.47 (1.24, 1.74)	3.53
Cabanero-Martinez (2019), ES	1.11 (1.09, 1.12)	3.67
Lopez-Valcarcel (2018), ES	1.35 (1.26, 1.43)	3.65
Cohen (2015), ES	1.26 (1.06, 1.50)	3.53
Cohen (2015), IT	1.28 (1.20, 1.37)	3.65
Costantini (1993), IT	3.47 (2.82, 4.27)	3.47
Costantini (2000), IT	1.63 (1.29, 2.06)	3.42
Cohen (2015), KR	0.55 (0.50, 0.61)	3.62
Mai (2018), KR	0.32 (0.31, 0.32)	3.67
Moens (2015), KR	1.67 (1.25, 2.00)	3.42
Reyniers (2015), KR	0.71 (0.59, 0.83)	3.53
Yun (2006), KR	0.49 (0.49, 0.50)	3.67
Hanratty (2007), SE	1.17 (1.02, 1.36) 1.01 (0.94, 1.07)	3.57 3.65
Kelfve (2018), SE	1.12 (0.99, 1.23)	3.65
Hakanson (2015), UK	1.03 (0.80, 1.32)	3.38
Sharpe (2013), UK	1.12 (1.08, 1.19)	3.65
Cohen (2015), US	0.98 (0.95, 1.00)	3.66
Hansen (2002), US	1.05 (1.05, 1.06)	3.67
Hicks (2018), US	1.01 (0.89, 1.16)	3.58
Kwak (2008), US	1.01 (1.00, 1.02)	3.67
Weitzen (2003), US	1.33 (1.02, 1.74)	3.35
Revniers (2015), US	1.25 (1.00, 1.25)	3.61
Subtotal (I–squared = 99.9%, p< 0.001)	1.08 (0.91, 1.27)	100.00
SPECIALIST PALLIATIVE CARE		
Bossuyt (2011), BE	1.31 (1.02, 1.68)	27.80
Beccaro (2007), IT	2.00 (1.20, 3.35)	9.01
Ornstein (2016), US	1.22 (0.96, 1.55)	29.28
Penrod (2017), US	• 1.12 (0.91, 1.39)	33.91
Subtotal (I-squared = 32.1%, p = 0.219)	> 1.26 (1.07, 1.49)	100.00
NOTE: Weights are from random effects analysis		
.5 1	2	

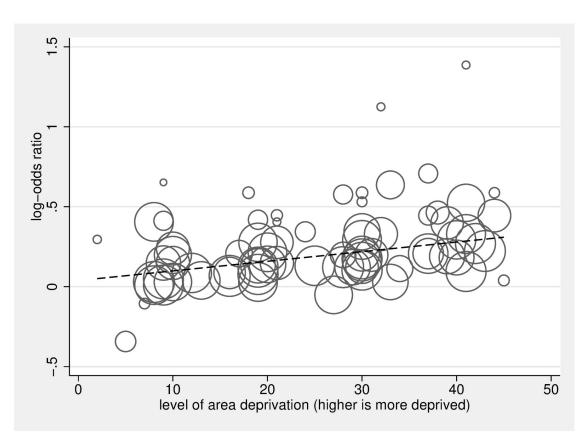
Fig 5. Association between education and: Place of death and use of specialist palliative care. Squares show ORs for the least educated group compared to the most educated group; diamonds show pooled effects using random-effects models. Place of death (death in hospital versus death at home/hospice/LTC) and use of specialist palliative care (not accessing specialist palliative care in the last year of life versus accessing). ORs have been standardised so that >1 indicates that the least educated have higher odds of a worse outcome than the best educated. LTC, long-term care; OR, odds ratio; SEP, socioeconomic position.

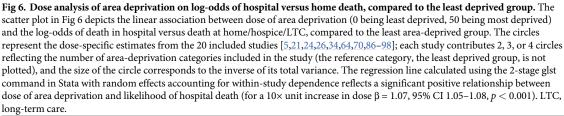
log-odds of not receiving specialist palliative care increased by 1.03 (95% CI 1.02–1.05, p < 0.001) (Figs 6 and 7, respectively).

Discussion

This review finds consistent evidence that, in high-income countries, low SEP is associated with adverse healthcare outcomes towards the end of life, including increased odds of hospital

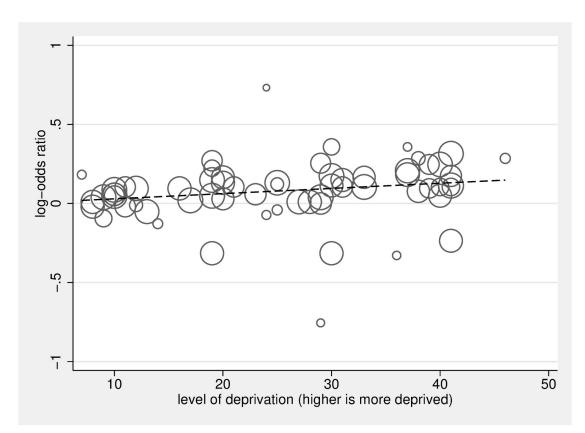


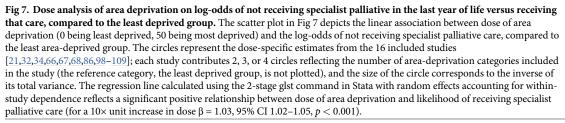




versus home death, increased odds of using acute care services in the last 3 months of life, and reduced odds of receiving specialist palliative care in the last year of life. A dose-response association is evident between area deprivation and both place of death and receipt of specialist palliative care, which confirms that inequality persists across the social stratum. Evidence of social inequality in the use of nonspecialist end-of-life care and advance care planning is based on a smaller number of studies and is less conclusive but similarly suggests pro-high-SEP associations. Although awareness of the association between SEP and place of death is longstand-ing [7,29], this review is the first to synthesise international evidence on social inequality across several components of service use at the end of life.

Most studies used one measure of SEP as a sample descriptor or to control for confounding; area-based measures—and, to a lesser extent, measures of education—dominate. Place of death was the most common outcome studied, reflecting the focus on place of death in end-of-life care research generally and the wide availability of death registry data [110]. Variation in the magnitude of association between different measures of SEP was observed; e.g., area deprivation had a stronger association (OR 1.30) than education (OR 1.08) with place of death, and conversely, education had a stronger association (OR 1.26) than area deprivation (OR 1.13)





with use of specialist palliative care. High levels of between-study heterogeneity prevent robust comparisons of the pooled ORs. However, the differences observed raise questions about the relative importance of different aspects of SEP for specific outcomes. For example, it is plausible that level of education acts as a proxy for awareness of specialist palliative care services and that awareness is a stronger driver of access than other aspects of SEP such as area deprivation [14]. The findings from this review support further investigation of these differences.

This review included a comprehensive set of end-of-life outcomes. Eleven studies measuring quality of care using patient-reported or patient-centred outcome measures were found, but all were of low quality and were therefore excluded from meta-analyses. For studies reporting service use before death, assumptions were made about which outcomes are preferable based on existing literature [4,57,62], e.g., that hospital deaths are less favourable than deaths at home or that emergency admission in the last months of life represents an adverse outcome. Subgroup analysis found little variation by country, with the pooled ORs indicating significant pro-high-SEP associations in most countries. The pooled ORs from the South Korean studies on the association between education and place of death, and the Australian studies on the association between area deprivation and access to specialist palliative, are notable exceptions,

PLOS MEDICINE

both suggesting pro-low-SEP inequality albeit with nonsignificant confidence intervals. Different models of care, sociocultural norms around death and dying, and different levels of need are potential explanations for between-country differences. More robust comparison of countries is limited in this review by the small number of studies available from each country.

SEP is a multidimensional construct, as such composite measures combining multiple domains are likely to be the most effective means for capturing statistical variance around SEP [49,50,111]. Area-based indices made up of multiple indicators of SEP are commonly used in this literature and are well suited to monitoring inequality and accounting for confounding from SEP. However, composite measures—area based or otherwise—are less informative about the mechanisms through which SEP might influence outcomes. Area-based measures, whilst being easily linked to patient addresses, are also limited by the ecological fallacy—the assumption that people residing in the same area all share the same deprivation profile. The individual-level measures of SEP commonly used in the studies in this review—education, income, private medical insurance status, or housing tenure—each have benefits and challenges surrounding ease of collection, sufficient sensitivity, and population appropriateness [112]. Essential for a better aetiological understanding of social inequality at the end of life are studies designed specifically for purposes that employ well thought-out measures of SEP and are guided by hypotheses about the relationships between factors [111].

Causal explanations for social patterning in other areas of health have been usefully determined [113]. SEP across the life course influences health through a number of biological, physiological, and environmental mechanisms [114,115, 116]. For care received in the last year of life, proximal social determinants such as ability to pay for care, housing conditions suitable for supporting care at home, understanding and awareness of illness, and availability of services are likely to be important [13]. The cumulative effect of low SEP and worse health—and interrelationships between SEP and other factors known to be important to end-of-life care, such as social support, age, race, and sexuality—are also critical to understand and as yet remain largely unexplored in research. Future studies that use hypothesis-generating qualitative methods and that consider multiple social factors in combination through multilevel and structural models—rather than simply controlling for each as a confounder—could usefully be employed to investigate these relationships.

Evaluation of end-of-life care interventions rarely consider differential outcomes for groups according to SEP, and few interventions have been developed to specifically reduce social inequality in care received towards the end of life; to our knowledge, no review of the effectiveness of current interventions exists. Interventions shown to reduce social inequality outside of end-of-life care offer promising examples, particularly those targeting older people that share similar objectives around managing care in community settings and enhancing quality of life [117,118]. We have shown that social inequality may persist in the care received by people towards the end of life; we must now consider what interventions are effective and begin to target resources at reducing social inequality.

There are some limitations to this review. The first relates to the observational nature of the data included. There was high heterogeneity (I^2) between studies reflecting variation in the measurement of exposures, outcomes, and confounders, as well as in study design and populations. Nevertheless, a major strength is the inclusion of multiple exposure and outcome variables and a large number of observational studies. This necessitated a broad comparison of studies, which ultimately limits the precision of the pooled estimates, even after applying random-effects models. A second limitation is unaccounted confounding from factors related to illness and disease. Many studies included a measure of diagnosis, comorbidity, or disease severity; these varied and were not considered in either the quality evaluation or the analysis. Because people with low SEP experience greater illness and disease—and disease profile also

influences patterns of healthcare usage-the inclusion of illness-related factors as a confounder in the association between SEP and the outcomes studied is likely to suppress the social gradient. That being said, illness and disease may also lie on the causal pathway from SEP to the outcomes, making inclusion of illness-related confounders in studies seeking to explore the effect of SEP questionable. Notwithstanding this, the analysis does not consider the important influence of illness and other potential confounders such as service and treatment availability. The third limitation relates to the outcome variables. Assumptions were made about which serviceuse outcomes are preferable, and these do not take into consideration individual or cultural preferences, need or availability of care, or how these change over time at an individual or societal level. Fourth, this review was limited to studies from high-income countries. The assumptions made around preferable outcomes may not apply to low- and middle-income countries in which healthcare needs and the availability of end-of-life care services are considerably different from those in high-income countries [119]. Important data from low- and middleincome countries is therefore not included. Most of the data were from the US, Canada, and Europe. It is notable that just 7.0% of the included studies were from Asia—of the 682 full-text articles assessed for eligibility, 49 (7.2%) were from Taiwan, 16 (2.3%) from Japan, 14 (2.1%) from South Korea, and 3 (<1%) from Singapore. Therefore, conclusions regarding Asian countries are less strong. A fifth limitation is bias in the identification of studies. The search criteria were necessarily restricted to studies that mentioned SEP in the abstract; on this basis, 2 eligible studies [23,24] from the Henson review [8] used to develop the search strategy were missed from the database search, and it is likely that, on this basis, other studies were missed as well. Considerable effort was made to identify missing studies, hand searching the reference lists of relevant reviews and consulting experts in the field. A further source of bias occurred when eligible studies lacked sufficient information to be included; studies, e.g., [120,121] that did not report an effect size when the association was nonsignificant were not included in the analysis. Finally, given the observational nature of the studies included, we chose to analyse adjusted effects to limit bias from confounding, and we extracted adjusted ORs because these were most commonly used in the literature. However, the outcomes reported are common (>10%), and thus the ORs are overestimations of relative risks; further work to quantify population risk is needed.

Conclusion

We have found consistent evidence from high-income countries that low SEP is a risk factor across several components of service use at the end of life, including dying in hospital rather than at home, receiving acute hospital-based care in the last 3 months of life, and not receiving specialist palliative care in the last year of life. We also found evidence of a pervasive social gradient in place of death and use of specialist palliative care. These findings should stimulate widespread efforts to reduce socioeconomic inequality towards the end of life. We recommend that all research on care received towards the end of life should attempt to account for SEP, end-of-life care interventions should be analysed for their different effects across the social strata, and the planning and provision of end-of-life care services should consider SEP in local populations.

Supporting information

S1 PRISMA Checklist. PRISMA, Preferred Reporting Items for Systematic Reviews and Meta-Analyses. (DOC)

S1 Text. Search terms. (DOCX)

S2 Text. Reference list for the 97 low-quality studies, by outcome category. (DOCX)

S3 Text. Characteristics of 112 high- and medium-quality studies. (DOCX)

S4 Text. Strength of evidence and direction of association between measures of SEP and use of healthcare in the last year of life, from 112 high- and medium-quality studies. SEP, socioeconomic position.

(DOCX)

S1 Fig. Histogram of the NOS score for the 209 included studies. NOS, Newcastle-Ottawa Quality Assessment Scale.

(EPS)

S2 Fig. Association between education and place of death (death in hospital versus death at home/hospice/LTC) for South Korea and all other countries. Squares show ORs for the least educated group compared to the most educated group; diamonds show pooled effects using random-effects models. LTC, long-term care; OR, odds ratio. (EPS)

Acknowledgments

The authors thank Dr. Martin Bardsley for his valuable comments on earlier drafts; and Susanne de Wolf-Linder, Dr. Deokhee Yi, and Dr. Ai Oishi for their work appraising and extracting data from non–English-language manuscripts.

Author Contributions

Conceptualization: Joanna M. Davies, Katherine E. Sleeman, Matthew Maddocks, Fliss E. M. Murtagh.

Data curation: Joanna M. Davies, Javiera Leniz, Rebecca Wilson, Matthew Maddocks.

Formal analysis: Joanna M. Davies, Katherine E. Sleeman, Matthew Maddocks, Fliss E. M. Murtagh.

Funding acquisition: Joanna M. Davies, Katherine E. Sleeman, Irene J. Higginson, Julia Verne, Matthew Maddocks, Fliss E. M. Murtagh.

Investigation: Joanna M. Davies.

Methodology: Joanna M. Davies, Katherine E. Sleeman, Matthew Maddocks, Fliss E. M. Murtagh.

Project administration: Joanna M. Davies.

Resources: Irene J. Higginson.

Software: Irene J. Higginson.

Supervision: Katherine E. Sleeman, Irene J. Higginson, Julia Verne, Matthew Maddocks, Fliss E. M. Murtagh.

Writing – original draft: Joanna M. Davies, Katherine E. Sleeman, Matthew Maddocks, Fliss E. M. Murtagh.

Writing – review & editing: Joanna M. Davies, Katherine E. Sleeman, Javiera Leniz, Rebecca Wilson, Irene J. Higginson, Julia Verne, Matthew Maddocks, Fliss E. M. Murtagh.

References

- 1. Marmot M. The health gap: The challenge of an unequal world. The Lancet. 2015; 386(10011):2442– 4.
- Marmot M. 2010. Fair Society, Healthy Lives: The Marmot Review: strategic review of health inequalities in England post-2010.
- WHO. A conceptual framework for action on the social determinants of health: social determinants of health discussion paper 2. World Health Organisation, Commission on the Social Determinants of Health. 2010.
- De Schreye R, Houttekier D, Deliens L, Cohen J. Developing indicators of appropriate and inappropriate end-of-life care in people with Alzheimer's disease, cancer or chronic obstructive pulmonary disease for population-level administrative databases: A RAND/UCLA appropriateness study. Palliative Medicine. 2017; 31(10):932–45. https://doi.org/10.1177/0269216317705099 PMID: 28429629
- Raziee H, Saskin R, Barbera L. Determinants of Home Death in Patients With Cancer: A Population-Based Study in Ontario, Canada. J Palliat Care. 2017; 32(1):11–8. <u>https://doi.org/10.1177/</u> 0825859717708518 PMID: 28662622
- Decker SL, Higginson IJ. A tale of two cities: factors affecting place of cancer death in London and New York. Eur J Public Health. 2007; 17(3):285–90. https://doi.org/10.1093/eurpub/ckl243 PMID: 17068001
- 7. Higginson IJ, Jarman B, Astin P, Dolan S. Do social factors affect where patients die: an analysis of 10 years of cancer deaths in England. J Public Health Med. 1999; 21(1):22–8. PMID: 10321855
- Henson LA, Gao W, Higginson IJ, Smith M, Davies JM, Ellis-Smith C, et al. Emergency Department Attendance by Patients With Cancer in Their Last Month of Life: A Systematic Review and Meta-Analysis. J Clin Oncol. 2015; 33(4):370–6. https://doi.org/10.1200/JCO.2014.57.3568 PMID: 25534384
- Sleeman KE, Perera G, Stewart R, Higginson IJ. Predictors of emergency department attendance by people with dementia in their last year of life: Retrospective cohort study using linked clinical and administrative data. Alzheimer's & dementia: the journal of the Alzheimer's Association. 2018; 14 (1):20–7.
- Gao W, Ho YK, Verne J, Glickman M, Higginson IJ. Changing patterns in place of cancer death in England: a population-based study. PLoS Med. 2013; 10(3):e1001410. <u>https://doi.org/10.1371/journal.pmed.1001410 PMID: 23555201</u>
- Sleeman KE, Davies JM, Verne J, Gao W, Higginson IJ. The changing demographics of inpatient hospice death: Population-based cross-sectional study in England, 1993–2012. Palliative Medicine. 2016; 30(1):45–53 https://doi.org/10.1177/0269216315585064 PMID: 25991729
- Barnett K, Mercer SW, Norbury M, Watt G, Wyke S, Guthrie B. Epidemiology of multimorbidity and implications for health care, research, and medical education: a cross-sectional study. Lancet. 2012; 380(9836):37–43. https://doi.org/10.1016/S0140-6736(12)60240-2 PMID: 22579043
- Lewis JM, DiGiacomo M, Currow DC, Davidson PM. Dying in the margins: understanding palliative care and socioeconomic deprivation in the developed world. J Pain Symptom Manage. 2011; 42 (1):105–18. https://doi.org/10.1016/j.jpainsymman.2010.10.265 PMID: 21402460
- Koffman J, Burke G, Dias A, Raval B, Byrne J, Gonzales J, et al. Demographic factors and awareness of palliative care and related services. Palliative Medicine. 2007; 21(2):145–53. https://doi.org/10. 1177/0269216306074639 PMID: 17344263
- Volandes AE, Paasche-Orlow M, Gillick MR, Cook EF, Shaykevich S, Abbo ED, et al. Health literacy not race predicts end-of-life care preferences. J Palliat Med. 2008; 11(5):754–62. <u>https://doi.org/10. 1089/jpm.2007.0224</u> PMID: 18588408
- Bone AE, Gomes B, Etkind SN, Verne J, Murtagh FE, Evans CJ, et al. What is the impact of population ageing on the future provision of end-of-life care? Population-based projections of place of death. Palliative Medicine. 2018; 32(2):329–36. https://doi.org/10.1177/0269216317734435 PMID: 29017018
- 17. PROSPERO. https://www.crd.york.ac.uk/prospero/. [cited 2018 Jan 3].
- Stewart LA, Clarke M, Rovers M, Riley RD, Simmonds M, Stewart G, et al. Preferred Reporting Items for Systematic Review and Meta-Analyses of individual participant data: the PRISMA-IPD Statement. JAMA. 2015; 313(16):1657–65. https://doi.org/10.1001/jama.2015.3656 PMID: 25919529

- Stroup DF, Berlin JA, Morton SC, Olkin I, Williamson GD, Rennie D, et al. Meta-analysis of observational studies in epidemiology: a proposal for reporting. Meta-analysis Of Observational Studies in Epidemiology (MOOSE) group. JAMA. 2000; 283(15):2008–12. PMID: <u>10789670</u>
- Barbera L, Paszat L, Chartier C. Indicators of poor quality end-of-life cancer care in Ontario. J Palliat Care. 2006; 22(1):12–7. PMID: 16689410
- Maddison AR, Asada Y, Burge F, Johnston GW, Urquhart R. Inequalities in end-of-life care for colorectal cancer patients in Nova Scotia, Canada. J Palliat Care. 2012; 28(2):90–6. PMID: 22860381
- 22. Seow H, Barbera L, Howell D, Dy SM. Using more end-of-life homecare services is associated with using fewer acute care services: a population-based cohort study. Med Care. 2010; 48(2):118–24. https://doi.org/10.1097/MLR.0b013e3181c162ef PMID: 20057327
- 23. Ho TH, Barbera L, Saskin R, Lu H, Neville BA, Earle CC. Trends in the aggressiveness of end-of-life cancer care in the universal health care system of Ontario, Canada. Journal of Clinical Oncology: official journal of the American Society of Clinical Oncology. 2011; 29(12):1587–91.
- Almaawiy U, Pond GR, Sussman J, Brazil K, Seow H. Are family physician visits and continuity of care associated with acute care use at end-of-life? A population-based cohort study of homecare cancer patients. Palliative Medicine. 2014; 28(2):176–83. https://doi.org/10.1177/0269216313493125 PMID: 23779252
- Costantini M, Balzi D, Garronec E, Orlandini C, Parodi S, Vercelli M, et al. Geographical variations of place of death among Italian communities suggest an inappropriate hospital use in the terminal phase of cancer disease. Public Health. 2000; 114(1):15–20. https://doi.org/10.1038/sj.ph.1900613 PMID: 10787020
- Gallo WT, Baker MJ, Bradley EH. Factors associated with home versus institutional death among cancer patients in Connecticut. J Am Geriatr Soc. 2001; 49(6):771–7. PMID: 11454116
- Costantini M, Camoirano E, Madeddu L, Bruzzi P, Verganelli E, Henriquet F. Palliative home care and place of death among cancer patients: a population-based study. Palliative Medicine. 1993; 7(4):323– 31. https://doi.org/10.1177/026921639300700410 PMID: 7505188
- McCusker J. Where cancer patients die: an epidemiologic study. Public Health Rep. 1983; 98(2):170– 6. PMID: 6856741
- Hunt R, Bonett A, Roder D. Trends in the terminal care of cancer patients: South Australia, 1981– 1990. Aust N Z J Med. 1993; 23(3):245–51. PMID: 7688953
- Chan R, Yates P, McCarthy AL. Fatigue Self-Management Behaviors in Patients With Advanced Cancer: A Prospective Longitudinal Survey. Oncol Nurs Forum. 2016; 43(6):762–71. <u>https://doi.org/10.1188/16.ONF.762-771 PMID: 27768127</u>
- Ohlen J, Cohen J, Hakanson C. Determinants in the place of death for people with different cancer types: a national population-based study. Acta Oncol. 2016;1–7.
- 32. Goldsbury DE, O'Connell DL, Girgis A, Wilkinson A, Phillips JL, Davidson PM, et al. Acute hospitalbased services used by adults during the last year of life in New South Wales, Australia: a populationbased retrospective cohort study. BMC Health Serv Res. 2015; 15:537. https://doi.org/10.1186/ s12913-015-1202-8 PMID: 26637373
- Houttekier D, Cohen J, Pepersack T, Deliens L. Dying in hospital: a study of incidence and factors related to hospital death using death certificate data. Eur J Public Health. 2013; 24(5):751–756 <u>https://</u> doi.org/10.1093/eurpub/ckt209 PMID: 24367064
- Lavergne MR, Lethbridge L, Johnston G, Henderson D, D'Intino AF, McIntyre P. Examining palliative care program use and place of death in rural and urban contexts: a Canadian population-based study using linked data. Rural and remote health. 2015; 15(2):3134. PMID: 26103433
- Badrakalimuthu V, Barclay S. Do people with dementia die at their preferred location of death? A systematic literature review and narrative synthesis. Age Ageing. 2014; 43(1):13–9. https://doi.org/10. 1093/ageing/aft151 PMID: 24128594
- Cohen LL. Racial/ethnic disparities in hospice care: A systematic review. J Palliat Med. 2008; 11 (5):763–8. https://doi.org/10.1089/jpm.2007.0216 PMID: 18588409
- Costa V, Earle CC, Esplen MJ, Fowler R, Goldman R, Grossman D, et al. The determinants of home and nursing home death: a systematic review and meta-analysis. BMC Palliat Care. 2016; 15:8. https://doi.org/10.1186/s12904-016-0077-8 PMID: 26791258
- Evans N, Menaca A, Andrew EVW, Koffman J, Harding R, Higginson IJ, et al. Systematic Review of the Primary Research on Minority Ethnic Groups and End-of-Life Care From the United Kingdom. Journal of Pain and Symptom Management. 2012; 43(2):261–286 https://doi.org/10.1016/j. jpainsymman.2011.04.012 PMID: 22001070

- 39. Gaertner J, Siemens W, Antes G, Meerpohl JJ, Xander C, Schwarzer G, et al. Specialist palliative care services for adults with advanced, incurable illness in hospital, hospice, or community settings-protocol for a systematic review. Systematic Reviews. 2015; 4(1).
- Gruneir A, Mor V, Weitzen S, Truchil R, Teno J, Roy J. Where people die: A multilevel approach to understanding influences on site of death in America. Med Care Res Rev. 2007; 64(4):351–78. https://doi.org/10.1177/1077558707301810 PMID: 17684107
- Hanratty B, Holland P, Jacoby A, Whitehead M. Financial stress and strain associated with terminal cancer—A review of the evidence. Palliat Med. 2007; 21(7):595–607. https://doi.org/10.1177/ 0269216307082476 PMID: 17942498
- Higginson IJ, Costantini M. Dying with cancer, living well with advanced cancer. Eur J Cancer. 2008; 44(10):1414–24. https://doi.org/10.1016/j.ejca.2008.02.024 PMID: 18342501
- Lovell A, Yates P. Advance Care Planning in palliative care: a systematic literature review of the contextual factors influencing its uptake 2008–2012. Palliat Med. 2014; 28(8):1026–35. <u>https://doi.org/10. 1177/0269216314531313</u> PMID: 24821708
- 44. Murray MA, Fiset V, Young S, Kryworuchko J. Where the dying live: a systematic review of determinants of place of end-of-life cancer care. Oncol Nurs Forum. 2009; 36(1):69–77. https://doi.org/10. 1188/09.ONF.69-77 PMID: 19136340
- **45.** Popovic M, Lao N, Bedard G, Zeng L, Zhang L, Cella D, et al. Quality of life in patients with advanced cancer using the functional assessment of cancer therapy-general assessment tool: A literature review. World J Oncol. 2013; 4(1):8–17. https://doi.org/10.4021/wjon594w PMID: 29147325
- Rodriguez AM, Gagnon B. Place of death in cancer patients: What do we know and what do we understand? A systematic and critical review of the literature. [Spanish]. Medicina Paliativa. 2009; 16 (2):111–9.
- Schildmann J, Baumann A, Cakar M, Salloch S, Vollmann J. Decisions about limiting treatment in cancer patients: A systematic review and clinical ethical analysis of reported variables. J Palliat Med. 2015; 18(10):884–92. https://doi.org/10.1089/jpm.2014.0441 PMID: 26248019
- World Bank. Country Classifications 2016. <u>http://blogs.worldbank.org/opendata/new-countryclassifications-2016</u>. [cited 2018 Jan 3].
- Krieger N, Williams DR, Moss NE. Measuring social class in US public health research: concepts, methodologies, and guidelines. Annu Rev Public Health. 1997; 18:341–78. <u>https://doi.org/10.1146/</u> annurev.publhealth.18.1.341 PMID: 9143723
- Oakes JM, Andrade KE. 2017. The Measurement of Socioeconomic Status. Oakes JM, Kaufman JS (eds) Methods in Social Epidemiology 2nd Edition. San Francisco: Jossey-Bass; 23–41.
- 51. Donabedian A. The quality of care. How can it be assessed? JAMA. 1988; 260(12):1743–8. PMID: 3045356
- 52. Etkind SN, Daveson BA, Kwok W, Witt J, Bausewein C, Higginson IJ, et al. Capture, Transfer, and Feedback of Patient-Centered Outcomes Data in Palliative Care Populations: Does It Make a Difference? A Systematic Review. J Pain Symptom Manage. 2015; 49(3):611–24. https://doi.org/10.1016/j. jpainsymman.2014.07.010 PMID: 25135657
- GA Wells BS, D O'Connell, J Peterson, V Welch, M Losos, P Tugwell. The Newcastle-Ottawa Scale (NOS) for assessing the quality of nonrandomised studies in meta-analyses. <u>http://www.ohri.ca/</u> programs/clinical_epidemiology/oxford.asp. [cited 2018 Jan 3].
- Gomes B, Higginson IJ. Factors influencing death at home in terminally ill patients with cancer: systematic review. BMJ (Clinical research ed). 2006; 332(7540):515–21.
- West S, King V, Carey TS, Lohr KN, McKoy N, Sutton SF, et al. Systems to rate the strength of scientific evidence. Evidence report/technology assessment (Summary). 2002(47):1–11.
- 56. Barendregt JJ. Epigear. http://www.epigear.com. [cited 2018 Jan 3].
- 57. Gomes B, Higginson IJ, Calanzani N, Cohen J, Deliens L, Daveson BA, et al. Preferences for place of death if faced with advanced cancer: a population survey in England, Flanders, Germany, Italy, the Netherlands, Portugal and Spain. Ann Oncol. 2012; 23(8):2006–15. https://doi.org/10.1093/annonc/mdr602 PMID: 22345118
- Lorant V, Deliege D, Eaton W, Robert A, Philippot P, Ansseau M. Socioeconomic inequalities in depression: a meta-analysis. Am J Epidemiol. 2003; 157(2):98–112. PMID: <u>12522017</u>
- 59. Weightman AL, Morgan HE, Shepherd MA, Kitcher H, Roberts C, Dunstan FD. Social inequality and infant health in the UK: systematic review and meta-analyses. BMJ Open. 2012; 2(3).
- Campos-Matos I, Russo G, Perelman J. Connecting the dots on health inequalities—a systematic review on the social determinants of health in Portugal. International journal for equity in health. 2016; 15:26. https://doi.org/10.1186/s12939-016-0314-z PMID: 26879973

- Ashley EA, Butte AJ, Wheeler MT, Chen R, Klein TE, Dewey FE, et al. Clinical assessment incorporating a personal genome. Lancet. 2010; 375(9725):1525–35. https://doi.org/10.1016/S0140-6736(10) 60452-7 PMID: 20435227
- Earle CC. Identifying potential indicators of the quality of end-of-life cancer care from administrative data. J Clin Oncol Off J Am Soc Clin Oncol. 2003; 21.
- Higgins JP, Thompson SG, Deeks JJ, Altman DG. Measuring inconsistency in meta-analyses. BMJ (Clinical research ed). 2003; 327(7414):557–60.
- 64. Gao Wei HYK, Julia Verne, Emma Gordon and Higginson Irene J. Geographical and temporal Understanding In place of Death in England (1984–2010): analysis of trends and associated factors to improve end-of-life Care (GUIDE_Care)–primary research. Health Services and Delivery Research. 2014; 2(42):ISSN 2050-4349.
- 65. Hedinger D, Braun J, Zellweger U, Kaplan V, Bopp M, Swiss National Cohort Study G. Moving to and dying in a nursing home depends not only on health—an analysis of socio-demographic determinants of place of death in Switzerland. PLoS ONE. 2014; 9(11):e113236. <u>https://doi.org/10.1371/journal.pone.0113236</u> PMID: 25409344
- Rosenwax LK, McNamara BA. Who receives specialist palliative care in Western Australia—And who misses out. Palliat Med. 2006; 20(4):439–45. https://doi.org/10.1191/0269216306pm1146oa PMID: 16875115
- Mack JW, Chen K, Boscoe FP, Gesten FC, Roohan PJ, Weeks JC, et al. Underuse of hospice care by Medicaid-insured patients with stage IV lung cancer in New York and California. J Clin Oncol. 2013; 31 (20):2569–79. https://doi.org/10.1200/JCO.2012.45.9271 PMID: 23733768
- Barbera L, Seow H, Sutradhar R, Chu A, Burge F, Fassbender K, et al. Quality of end-of-life cancer care in Canada: a retrospective four-province study using administrative health care data. Current Oncology. 2015; 22(5):341–55. https://doi.org/10.3747/co.22.2636 PMID: 26628867
- 69. Kelfve S, Wastesson J, Fors S, Johnell K, Morin L. Is the level of education associated with transitions between care settings in older adults near the end of life? A nationwide, retrospective cohort study. Palliat Med. 2018; 32(2):366–75. https://doi.org/10.1177/0269216317726249 PMID: 28952874
- Houttekier D, Cohen J, Bilsen J, Deboosere P, Verduyckt P, Deliens L. Determinants of the Place of Death in the Brussels Metropolitan Region. J Pain Symptom Manage. 2009; 37(6):996–1005. <u>https://</u> doi.org/10.1016/j.jpainsymman.2008.05.014 PMID: 19345555
- Houttekier D, Cohen J, Pepersack T, Deliens L. Dying in hospital: a study of incidence and factors related to hospital death using death certificate data. Eur J Public Health. 2014; 24(5):751–6. https://doi.org/10.1093/eurpub/ckt209 PMID: 24367064
- Hakanson C, Ohlen J, Morin L, Cohen J. A population-level study of place of death and associated factors in Sweden. Scandinavian journal of public health. 2015; 43(7):744–51. <u>https://doi.org/10.1177/1403494815595774 PMID: 26194351</u>
- 73. Keam B, Oh DY, Lee SH, Kim DW, Kim MR, Im SA, et al. Aggressiveness of cancer-care near the end-of-life in Korea. Jpn J Clin Oncol. 2008; 38(5):381–6. <u>https://doi.org/10.1093/jjco/hyn031</u> PMID: 18411260
- Greenland S, Longnecker MP. Methods for trend estimation from summarized dose-response data, with applications to meta-analysis. Am J Epidemiol. 1992; 135(11):1301–9. PMID: <u>1626547</u>
- Berlin JA, Longnecker MP, Greenland S. Meta-analysis of epidemiologic dose-response data. Epidemiology. 1993; 4(3):218–28. PMID: 8512986
- 76. Orsini N B R, Greenland S. Generalized least squares for trend estimation of summarized dose– response data. The Stata Journal. 2006; 6(1):40–57.
- 77. Hamling J, Lee P, Weitkunat R, Ambuhl M. Facilitating meta-analyses by deriving relative effect and precision estimates for alternative comparisons from a set of estimates presented by exposure level or disease category. Stat Med. 2008; 27(7):954–70. <u>https://doi.org/10.1002/sim.3013</u> PMID: <u>17676579</u>
- Sharpe KH, Cezard G, Bansal N, Bhopal RS, Brewster DH. Policy for home or hospice as the preferred place of death from cancer: Scottish Health and Ethnicity Linkage Study population cohort shows challenges across all ethnic groups in Scotland. BMJ supportive & palliative care. 2015; 5 (4):443–51.
- 79. Fukui S, Fujita J, Tsujimura M, Sumikawa Y, Hayashi Y. Predictors of home death of home palliative cancer care patients: a cross-sectional nationwide survey. Int J Nurs Stud. 2011; 48(11):1393–400. https://doi.org/10.1016/j.ijnurstu.2011.05.001 PMID: 21621775
- Henson LA, Gomes B, Koffman J, Daveson BA, Higginson IJ, Gao W, et al. Factors associated with aggressive end of life cancer care. Support Care Cancer. 2016; 24(3):1079–89. https://doi.org/10. 1007/s00520-015-2885-4 PMID: 26253587

- Cantwell P, Turco S, Brenneis C, Hanson J, Neumann CM, Bruera E. Predictors of home death in palliative care cancer patients. J Palliat Care. 2000; 16(1):23–8. PMID: 10802960
- Hanratty B, Jacoby A, Whitehead M. Socioeconomic differences in service use, payment and receipt of illness-related benefits in the last year of life: Findings from the British Household Panel Survey. Palliat Med. 2008; 22(3):248–55. https://doi.org/10.1177/0269216307087140 PMID: 18477719
- Escobar Pinzon LC, Claus M, Zepf KI, Letzel S, Weber M. [Dying in Rhineland-Palatinate (Germany): preferred and actual place of death]. Gesundheitswesen. 2013; 75(12):853–8. https://doi.org/10.1055/ s-0033-1333740 PMID: 23716170
- 84. Choo SY, Lee SY, Kim CW, Kim SY, Yoon TH, Shin HR, et al. Educational differences in health care utilization in the last year of life among South Korean cancer patients. [Korean]. Journal of preventive medicine and public health = Yebang Uihakhoe chi. 2007; 40(1):36–44. PMID: 17310597
- Bescos Oros M, Parra Moncasi P, Coria Balanzat M, Andres Esteban EA, Bordonoba Bosque DB. Determinants of the place of death for terminal cancer patients recruited in a home care support team program in Huesca province. [Spanish]. Medicina Paliativa. 2009; 16(2):89–94.
- Jarosek SL, Shippee TP, Virnig BA. Place of Death of Individuals with Terminal Cancer: New Insights from Medicare Hospice Place-of-Service Codes. J Am Geriatr Soc. 2016; 64(9):1815–22. https://doi. org/10.1111/jgs.14269 PMID: 27534517
- 87. Duggan KJ, Wiltshire J, Strutt R, Boxer M, Berthelsen A, Descallar J, et al. Patterns of palliative and psychosocial care in stage IV NSCLC in south western Sydney. J Thorac Oncol. 2015; 2):S365.
- 88. Burge F, Lawson B, Johnston G. Where a cancer patient dies: the effect of rural residency. J Rural Health. 2005; 21(3):233–8. PMID: 16092297
- Barbera L, Sussman J, Viola R, Husain A, Howell D, Librach SL, et al. Factors Associated with End-of-Life Health Service Use in Patients Dying of Cancer. Healthcare Policy = Politiques de sante. 2010; 5 (3):e125–43. PMID: 21286260
- Barclay JS, Kuchibhatla M, Tulsky JA, Johnson KS. Association of hospice patients' income and care level with place of death. JAMA Internal Medicine. 2013; 173(6):450–6. <u>https://doi.org/10.1001/</u> jamainternmed.2013.2773 PMID: 23420383
- Alonso-Babarro A, Astray-Mochales J, Dominguez-Berjon F, Genova-Maleras R, Bruera E, Diaz-Mayordomo A, et al. The association between in-patient death, utilization of hospital resources and availability of palliative home care for cancer patients. Palliat Med. 2013; 27(1):68–75. https://doi.org/ 10.1177/0269216312442973 PMID: 22492481
- 92. Dominguez-Berjon MF, Esteban-Vasallo MD, Zoni AC, Genova-Maleras R, Astray-Mochales J. Place of death and associated factors among patients with amyotrophic lateral sclerosis in Madrid (Spain). Amyotrophic Lateral sclerosis & Frontotemporal Degeneration. 2015; 17(1–2):62–8.
- **93.** O'Dowd EL, McKeever TM, Baldwin DR, Hubbard RB. Place of Death in Patients with Lung Cancer: A Retrospective Cohort Study from 2004–2013. PLoS ONE. 2016; 11(8):e0161399. <u>https://doi.org/10.1371/journal.pone.0161399 PMID: 27551922</u>
- Assareh H, Stubbs JM, Trinh LTT, Muruganantham P, Achat HM. Variation in out-of-hospital death among palliative care inpatients across public hospitals in New South Wales, Australia. Intern Med J. 2018; 24:24.
- Bannon F, Cairnduff V, Fitzpatrick D, Blaney J, Gomes B, Gavin A, et al. Insights into the factors associated with achieving the preference of home death in terminal cancer: A national population-based study. Palliative & Supportive Care. 2018; 16(6):749–55.
- 96. Dixon JK, Matosevic T D. (2015). Equity in Provision of Palliative Care in the UK. Marie Curie: London.
- Hunt RW, D'Onise K, Nguyen AT, Venugopal K. Where Patients With Cancer Die: A Population-Based Study, 1990 to 2012. J Palliat Care. 2018:825859718814813.
- Ni Chroinin D, Goldsbury DE, Beveridge A, Davidson PM, Girgis A, Ingham N, et al. Health-services utilisation amongst older persons during the last year of life: a population-based study. BMC Geriatr. 2018; 18(1):317. https://doi.org/10.1186/s12877-018-1006-x PMID: 30572832
- 99. Fairfield KM, Murray KM, Wierman HR, Han PK, Hallen S, Miesfeldt S, et al. Disparities in hospice care among older women dying with ovarian cancer. [Erratum appears in Gynecol Oncol. 2012 Sep;126(3):509–10]. Gynecol Oncol. 2012; 125(1):14–8.
- 100. Goodridge D, Buckley A, Marko J, Steeves M, Turner H, Whitehead S. Home care clients in the last year of life: Is material deprivation associated with service characteristics? J Aging Health. 2011; 23 (6):954–73. https://doi.org/10.1177/0898264311402687 PMID: 21467243
- 101. Bergman J, Saigal CS, Miller DC, Hanley J, Gore JL, Lorenz K, et al. Hospice Use and High-Intensity Care in Men Dying of Prostate Cancer. Arch Intern Med. 2011; 171(3):204–10. <u>https://doi.org/10.1001/archinternmed.2010.394</u> PMID: 20937914

- Bradley CJ, Clement JP, Lin C. Absence of cancer diagnosis and treatment in elderly Medicaidinsured nursing home residents. J Natl Cancer Inst. 2008; 100(1):21–31. https://doi.org/10.1093/jnci/ djm271 PMID: 18159068
- 103. Jenkins TM, Chapman KL, Ritchie CS, Arnett DK, McGwin G, Cofield SS, et al. Hospice use in Alabama, 2002–2005. J Pain Symptom Manage. 2011; 41(2):374–82. <u>https://doi.org/10.1016/j.jpainsymman.2010.04.027 PMID</u>: 21236629
- 104. Odejide OO, Cronin AM, Earle CC, LaCasce AS, Abel GA. Hospice Use Among Patients With Lymphoma: Impact of Disease Aggressiveness and Curability. J Natl Cancer Inst. 2016; 108(1).
- 105. Shugarman LR, Bird CE, Schuster CR, Lynn J. Age and gender differences in Medicare expenditures and service utilization at the end of life for lung cancer decedents. Womens Health Issues. 2008; 18 (3):199–209. https://doi.org/10.1016/j.whi.2008.02.008 PMID: 18457755
- 106. Tanuseputro P, Budhwani S, Bai YQ, Wodchis WP. Palliative care delivery across health sectors: A population-level observational study. Palliat Med. 2017; 31(3):247–57. <u>https://doi.org/10.1177/0269216316653524</u> PMID: 27317412
- 107. Burge FI, Lawson BJ, Johnston GM, Grunfeld E. A Population-based Study of Age Inequalities in Access to Palliative Care Among Cancer Patients. Med Care. 2008; 46(12):1203–11. https://doi.org/ 10.1097/MLR.0b013e31817d931d PMID: 19300309
- 108. Rush B, Berger L, Anthony Celi L. Access to Palliative Care for Patients Undergoing Mechanical Ventilation With Idiopathic Pulmonary Fibrosis in the United States. American Journal of Hospice & Palliative Medicine. 2018; 35(3):492–6.
- 109. Tramontano AC, Nipp R, Kong CY, Yerramilli D, Gainor JF, Hur C. Hospice use and end-of-life care among older patients with esophageal cancer. Health Science Reports. 2018; 1(9):e76. https://doi. org/10.1002/hsr2.76 PMID: 30623099
- Davies JM, Gao W, Sleeman KE, Lindsey K, Murtagh FE, Teno JM, et al. Using routine data to improve palliative and end of life care. BMJ Support Palliat Care. 2016 Sep; 6(3):257–62. https://doi.org/10.1136/bmjspcare-2015-000994 PMID: 26928173
- Galobardes B, Lynch J, Smith GD. Measuring socioeconomic position in health research. Br Med Bull. 2007; 81-82(1):21–37.
- 112. Grundy E, Holt G. The socioeconomic status of older adults: how should we measure it in studies of health inequalities? J Epidemiol Community Health. 2001; 55(12):895–904. https://doi.org/10.1136/ jech.55.12.895 PMID: 11707484
- 113. Ben-Shlomo Y, Kuh D. A life course approach to chronic disease epidemiology: conceptual models, empirical challenges and interdisciplinary perspectives. Int J Epidemiol. 2002; 31(2):285–93. PMID: 11980781
- 114. Hart CL, Davey Smith G. Relation between number of siblings and adult mortality and stroke risk: 25 year follow up of men in the Collaborative study. J Epidemiol Community Health. 2003; 57(5):385–91. https://doi.org/10.1136/jech.57.5.385 PMID: 12700225
- **115.** Eusebi LH, Zagari RM, Bazzoli F. Epidemiology of Helicobacter pylori infection. Helicobacter. 2014; 19 Suppl 1:1–5.
- 116. Hemingway H, Marmot M. Psychosocial factors in the aetiology and prognosis of coronary heart disease: systematic review of prospective cohort studies. BMJ (Clinical Research Ed). 1999; 318 (7196):1460–7.
- 117. Bambra C, Gibson M, Sowden A, Wright K, Whitehead M, Petticrew M. Tackling the wider social determinants of health and health inequalities: evidence from systematic reviews. J Epidemiol Community Health. 2010; 64(4):284–91. https://doi.org/10.1136/jech.2008.082743 PMID: 19692738
- **118.** Mayhew LR, Smith D B. (2017). Does living in a retirement village extend life expectancy? The case of Whiteley Village. The International Longevity Centre UK: London.
- 119. Alliance WPC. (2014). Global Atlas of Palliative Care at the End of Life. World Health Organisation.
- Moens K, Houttekier D, Van den Block L, Harding R, Morin L, Marchetti S, et al. Place of death of people living with Parkinson's disease: a population-level study in 11 countries. BMC Palliat Care. 2015; 14:28. https://doi.org/10.1186/s12904-015-0021-3 PMID: 25990567
- 121. Houttekier D, Reyniers T, Deliens L, Van Den Noortgate N, Cohen J. Dying in hospital with dementia and pneumonia: A nationwide study using death certificate data. Gerontology. 2014; 60(1):31–7. https://doi.org/10.1159/000354378 PMID: 24192794