

Ecological Entomology (2021), 46, 693-698

SPECIAL ISSUE: INSECT EXTINCTIONS

Using network ecology to understand and mitigate long-term insect declines

DIMITRIOS PETSOPOULOS,¹ DAVID H. LUNT,² JAMES R. BELL,³ JAMES J. N. KITSON,¹ LARISSA COLLINS,⁴ NEIL BOONHAM,¹ RAMIRO MORALES-HOJAS³ and DARREN M. EVANS¹ School of Natural and Environmental Sciences, Newcastle University,

Newcastle-upon-Tyne, U.K, ²Biological and Marine Sciences, Hardy Building, University of Hull, Hull, U.K, ³Rothamsted Insect Survey, Rothamsted Research, Harpenden, U.K. and ⁴Fera Science Ltd, York, U.K.

Key words. Biomonitoring, next generation sequencing, species-interactions, ecological networks.

Introduction

Insects represent one of the most diverse groups of animals on Earth with estimates ranging from 1.5 to 5.5 million species, but many taxa remain poorly studied, which is concerning given their importance for many ecological processes. Indeed, fewer than 1% of the 1.4 million described invertebrate species have been assessed by the IUCN, but of those that have ~40% are considered threatened (Dirzo *et al.*, 2014). Furthermore, insects are embedded in complex networks of ecological interactions (Pocock *et al.*, 2012) of which we know even less. Case studies highlighting substantial insect declines around the world have raised alarm, with a recent meta-analysis showing an average decline of terrestrial insect abundance of ~9% per decade (though an apparent increase in freshwater insect abundances) (van Klink *et al.*, 2020).

Some of the best datasets of insect time series, such as the UK's Rothamsted Insect Survey (RIS) and Butterfly Monitoring Scheme (UKMBS), have been crucial for understanding long-term insect population trends (Conrad *et al.*, 2006; Bell *et al.*, 2020), as well as correlatively identifying the major threats to insect biodiversity (Wagner, 2020). The original purposes of insect biomonitoring schemes are varied and often target particular groups (e.g. agricultural pests) and at certain stages of their life-cycle (e.g. migration). For some schemes, considerable non-target insect 'bycatch' is routinely collected and stored (see Hribar, 2020) but excluded from analyses due to lack of resources and/or expertise, or discarded outright. In our opinion, insect bycatch data provides an exceptional but as yet untapped resource for better understanding insect declines. Indeed, recent advances in Next Generation Sequencing can

Correspondence: Dimitrios Petsopoulos, Agricultural building, School of Natural and Environmental Sciences, Newcastle University, Newcastle-upon-Tyne, NE1 7RU, U.K. E-mail: d.petsopoulos2@newcastle.ac.uk overcome many of the previous obstacles in processing bycatch and when combined with new methods in network ecology (Evans *et al.*, 2016), moves towards a more mechanistic understanding of insect declines and the cascading effects on biodiversity and ecosystem functioning.

Ecological networks describe the interactions between species, the underlying structure of communities and the function and stability of ecosystems (Montoya *et al.*, 2006). Most network studies to date have focused on bipartite interactions, in particular mutualisms (e.g. plant-pollinator interactions) and to a lesser extent antagonisms (e.g. host-parasitoid interactions) and commensalisms. They are particularly well suited to the study of species loss and how this can cause extinction cascades across ecosystems (Pocock *et al.*, 2012; Evans *et al.*, 2013; Kehoe *et al.*, 2020). While new network construction methods are gaining traction (e.g. Staniczenko *et al.*, 2017; Evans & Kitson, 2020), there is a dearth of understanding of the complex ways in which insects interact, and long-term species-interaction datasets are scant, which currently limits our ability to use networks predictively.

We contend that insect monitoring schemes, especially those with preserved sample archives, hold considerable potential for the construction of highly-resolved, long-term ecological networks, which can then be uniquely used to examine the impacts of environmental change on network structure, complexity, and robustness (a measure of the tolerance to species extinctions) across scales, the impacts on ecosystem functioning (especially pollination, pest regulation) and new restoration methods. Here, we highlight the added value that network ecology brings to insect biomonitoring schemes, particularly in the context of understanding insect declines. We briefly discuss: (i) insect data series from biomonitoring schemes as a source of interaction data, (ii) network construction methods appropriate to these sources, (iii) how networks can be used to understand and mitigate insect declines.

© 2021 The Authors. *Ecological Entomology* published by John Wiley & Sons Ltd on behalf of Royal Entomological Society 693 This is an open access article under the terms of the Creative Commons Attribution License, which permits use, distribution and reproduction in any medium, provided the original work is properly cited.

Biomonitoring schemes as sources for interaction data

Despite some geographical skew, there are numerous systematic, long-term insect surveys around the world (van Klink et al., 2020). The UK has a long history of insect monitoring and surveillance with notable examples including RIS, UKBMS, UK Environmental Change Network (ECN), and the Fera vellow water-pan trap network (YWP) among others. Typically, these biomonitoring schemes have specific purposes, such as monitoring plant pests (e.g. aphids) or bioindicators (e.g. moths, butterflies). For example, the RIS suction trap-network continuously traps aerial flying insects and the data are used to assess the population density and flight times of aphid species, which provides farmers with a risk forecast for certain crops. Crucially, this and many other biomonitoring schemes keep a wealth of 'non-target' insect community data, incidentally caught through routine sampling (RIS bycatch samples have been archived since 1974), which have enormous potential for constructing species-interaction networks across spatial and temporal scales.

Recent advances in molecular ecology, machine learning, big data, and network theory (e.g. Evans *et al.*, 2016, Bohan *et al.*, 2017) provide new opportunities for unlocking a more holistic understanding of the mechanisms driving insect declines. Before describing how insect surveys can be used to construct networks, we distinguish between two forms of insect survey datasets (see Fig. 1a, for graphical representation): 'physical' where biological samples are retained, taxonomically identified or not, and 'digital' where time series of insect samples are identified to some taxonomic level and stored electronically.

Constructing ecological networks using insect survey data

There are three main, non-exclusive methods for constructing networks (Delmas et al., 2019): (i) literature searches where trophic and/or other interactions are described; (ii) observation based on empirical study; and (iii) predicting species interactions from community data (Fig. 1b). The rapid growth and interest in network ecology in recent years has resulted in the proliferation of datasets around the world (e.g. Mangal https:// mangal.io; Poisot et al., 2016), often with a focus on bipartite interactions. Empirically derived networks are the result of painstaking observations of species-interactions in the field, but are increasingly being augmented using DNA-metabarcoding, especially to determine difficult-to-observe interactions (Evans & Kitson, 2020). Alongside these developments, network inference approaches are being applied to insect community data (e.g. to species lists generated using environmental DNA) whereby species-interactions are predicted based on co-occurrence (presence-absence) conditional probabilities (but see Blanchet et al., 2020 for a critique).

Recent work by Redhead et al. (2018) provided a novel way of showing how multiple sources of biological recording data, that included citizen science records, were used to build nationwide plant-pollinator networks, and found positive relationships between agricultural land cover and both pollinator generality (one of many network metrics) and robustness under several extinction scenarios. Building on this, combining network construction methods using long-term target and non-target insect biomonitoring scheme data represents a significant opportunity to understand the extinction dynamics of more holistic insect interaction networks.

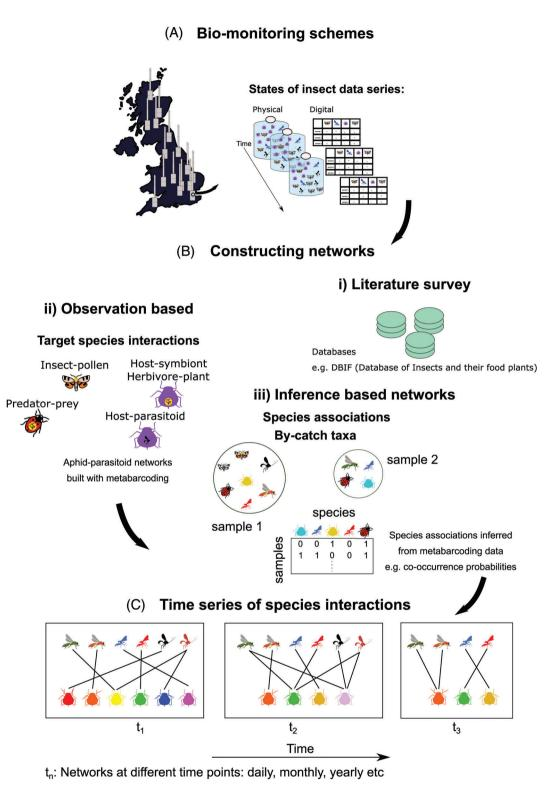
Network applications for insect biomonitoring schemes

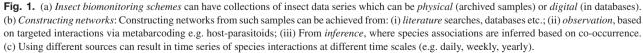
Using the RIS 12.2 m suction-trap network as an exemplar, we show how biomonitoring schemes can be used to generate different types of network data, and, here we use the bycatch from the suction traps as a representative sample of the aerial community. These suction-traps are widely used in temperate systems around the world (18 countries, 128 sites) but other methods could prove equally productive in yielding a bycatch for study, such as YWP and Malaise traps, the latter of which is excellent for sampling insects in tropical systems (Skvarla et al., 2021). First, it is possible to use collected insect samples to look for direct interactions between species. For example, molecular methods can be used to screen ladybird gut contents for aphids (predator-prey interactions), and/or aphids (and non-target species) for symbionts and parasitoids (Fig. 1b; (ii)), with interaction data retained in bioinformatic pipelines that can then be used to construct networks (see Kitson et al., 2019). Network data can then be used to examine long-term changes in species-interactions, in this case regarding questions of disease transmission and pest regulation. Second, the bycatch can be identified by metabarcoding the bulk sample, representing a more holistic community of interacting species when trapping allows (acknowledging in this instance the focus on aerial insects using a particular trapping method). Testing a range of co-occurrence algorithms on insect community data derived from metabarcoding is necessary (Fig. 1b; (iii)), but for RIS validation is easier as the interactions between agricultural insects are generally well documented. Third, networks can be constructed in space and time by scaling up the molecular processing of catches using automation, resulting in daily, weekly, and monthly insect networks at each suction trap across the country (acknowledging the need for validation (Piper et al., 2019) and appropriate methods for obtaining insect abundance data (Ji et al., 2020)). Importantly, there is an opportunity to construct historic networks by metabarcoding-stored insect sample archives, potentially non-destructively and assuming DNA degradation is not a hindrance. Long-term changes in network structure, complexity, interaction turnover, and robustness can then be examined in relation to environmental change, allowing new insights into the drivers of insect declines and the consequences for ecosystem functioning.

Understanding insect declines: An ecological network approach

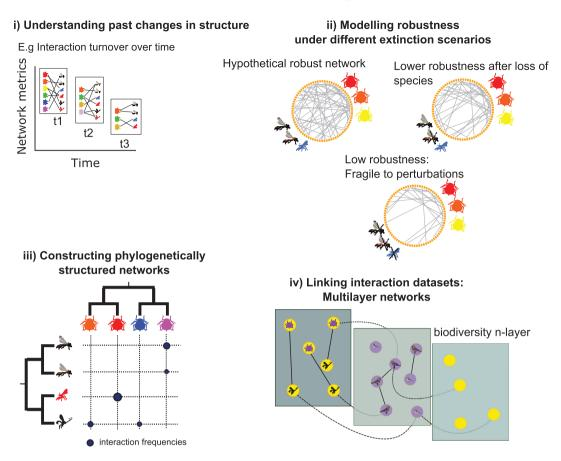
General reviews on the analysis, applications, and limitations of networks already exist (Delmas *et al.*, 2019). In the context of insect declines, however, we suggest the following directions for

© 2021 The Authors. *Ecological Entomology* published by John Wiley & Sons Ltd on behalf of Royal Entomological Society *Ecological Entomology*, **46**, 693–698





© 2021 The Authors. *Ecological Entomology* published by John Wiley & Sons Ltd on behalf of Royal Entomological Society *Ecological Entomology*, **46**, 693–698



Networks for bio-monitoring schemes:

Fig. 2. Networks for biomonitoring schemes: Having constructed such networks we highlight four possible uses: (i) Understanding past changes in structure by analysing network metrics through time; (ii) Modelling robustness under extinction scenarios; (iii) Construct phylogenetically structured networks to examine eco-evolutionary dynamics; (iv) Linking interaction datasets with multilayer networks e.g. insect interactions with birds or bats.

further research (see Fig. 2). First, the construction of insect networks using 'physical' and 'digital' long-term datasets can be applied to multiple types of insect monitoring schemes around the world (and well beyond those highlighted here). Some additional examples include The Global Malaise Trap Program (http://biodiversitygenomics.net/projects/gmp/) and global volunteer insect monitoring initiatives (see Bried et al., 2020). For a more comprehensive list of long-term insect time series and their associative monitoring schemes see Table S1 in van Klink et al. (2020) and Dornelas et al. (2018). This can provide new opportunities to examine whether network structure, complexity, and interaction turnover has changed over time and across large spatial scales, while identifying the key drivers. Bohan et al. (2017) show how next-generation sequencing data combined with machine-learning could be combined in future global biomonitoring schemes, through autonomous samplers deployed over large geographical areas. This could construct highly replicated networks of ecological interactions, allowing potential changes in ecosystem function to be observed for the first time. Second, examining the robustness of networks to species extinctions shows promise (see Kehoe et al. 2020

regarding extinction cascades as a driver of insect decline). For mitigation purposes, it not only has the potential to identify 'fragile' insect groups, but also species which are disproportionately important for the integrity of the network which could be targeted for conservation management. For example, Pocock et al. (2012) identified insect pollinator networks as most vulnerable to species loss on farmland compared to the other animal groups studied. At the farm scale, their analysis identified common agricultural plants such as clovers (Trifolium spp.), thistles (Cirsium spp.), and buttercups (Ranunculus spp.) that theoretically could be managed to increase robustness and improve overall agroecosystem resilience. Similarly, Evans et al. (2013) showed how habitat robustness analyses could be used to identify key agricultural habitats for targeted management to increase resilience, in this case hedgerows and waste ground, which together comprised <5% of the total farm area. Scaling up further, Redhead et al. (2018) showed how network robustness analyses can also be used to identify key species traits that enable persistence in highly perturbed landscapes. Thus, robustness measures could be used in ecosystem restoration to boost the resilience of insect communities,

© 2021 The Authors. *Ecological Entomology* published by John Wiley & Sons Ltd on behalf of Royal Entomological Society *Ecological Entomology*, **46**, 693–698 although this is yet to be tested empirically. Third, the use of DNA-metabarcoding (and in the future metagenomics (Cordier et al., 2020)) to construct phylogenetically structured networks is a research priority (Raimundo et al., 2018). Currently, the use of adaptive network models for predicting ecological restoration outcomes shows considerable promise but are severely hampered by the lack of long-term species-interaction data. We contend that this could quickly be overcome by making use of long-term biomonitoring insect archive samples, such as RIS. Finally, recent advances have started to pull together different network types into multilayer networks (Pilosof et al., 2017). This presents a new way of examining the implications of insect declines on a large array of other taxa that interact with them (e.g. birds and bats), providing new ways to examine how the loss of some insect groups leads to further insect extinctions.

Acknowledgements

The UK Rothamsted Insect Survey, a National Capability, is funded by the Biotechnology and Biological Sciences Research Council under the Core Capability Grant BBS/E/C/000J0200. Dimitrios Petsopoulos was supported by a studentship funded by the Institute for Agri-Food Research and Innovation at Newcastle University (Studentship reference number: EJU/180494123). Darren Evans was supported by funding from the Royal Society (Grant number: CHL'R1'180156) and EU Horizon 2020 (EcoStack, Grant agreement ID: 773554). We also would like to thank two anonymous reviewers and the associate editor for their insightful comments. The authors declare no conflict of interest.

Data availability statement

Data sharing not applicable to this article as no datasets were generated or analysed during the current study

References

- Bell, J.R., Blumgart, D. & Shortall, C.R. (2020) Are insects declining and at what rate? An analysis of standardised, systematic catches of aphid and moth abundances across Great Britain. *Insect Conservation* and Diversity, 13, 115–126.
- Blanchet, F.G., Cazelles, K. & Gravel, D. (2020) Co-occurrence is not evidence of ecological interactions. *Ecology Letters*, 23, 1050–1063.
- Bohan, D.A., Vacher, C., Tamaddoni-Nezhad, A., Raybould, A., Dumbrell, A.J. & Woodward, G. (2017) Next-generation global biomonitoring: large-scale, automated reconstruction of ecological networks. *Trends in Ecology and Evolution*, **32**, 477–487.
- Bried, J., Ries, L., Smith, B., Patten, M., Abbott, J., Ball-Damerow, J. *et al.* (2020) Towards global volunteer monitoring of odonate abundance. *Bioscience*, **70**, 914–923.
- Conrad, K.F., Warren, M.S., Fox, R., Parsons, M.S. & Woiwod, I.P. (2006) Rapid declines of common, widespread British moths provide evidence of an insect biodiversity crisis. *Biological Conservation*, 132(3), 279–291.

- Cordier, T., Alonso-Sáez, L., Apothéloz-Perret-Gentil, L., Aylagas, E., Bohan, D.A., Bouchez, A. *et al.* (2020) Ecosystems monitoring powered by environmental genomics: a review of current strategies with an implementation roadmap. *Molecular Ecology*, 1–22. https://doi.org/10.1111/mec.15472.
- Delmas, E., Besson, M., Brice, M.H., Burkle, L.A., Dalla Riva, G.V., Fortin, M.J. *et al.* (2019) Analysing ecological networks of species interactions. *Biological Reviews*, 94, 16–36.
- Dirzo, R., Young, H.S., Galetti, M., Ceballos, G., Isaac, N.J.B. & Collen, B. (2014) Defaunation in the Anthropocene. *Science*, **345**, 401–406.
- Dornelas, M., Antão, L.H., Moyes, F., Bates, A.E., Magurran, A.E., Adam, D. *et al.* (2018) BioTIME: a database of biodiversity time series for the Anthropocene. *Global Ecology and Biogeography*, **27**, 760–786.
- Evans, D.M. & Kitson, J.J. (2020) Molecular ecology as a tool for understanding pollination and other plant–insect interactions. *Current Opinion in Insect Science*, **38**, 26–33.
- Evans, D.M., Kitson, J.J.N., Lunt, D.H., Straw, N.A. & Pocock, M.J.O. (2016) Merging DNA metabarcoding and ecological network analysis to understand and build resilient terrestrial ecosystems. *Functional Ecology*, **30**, 1904–1916.
- Evans, D.M., Pocock, M.J.O. & Memmott, J. (2013) The robustness of a network of ecological networks to habitat loss. *Ecology Letters*, 16, 844–852.
- Hribar, L.J. (2020) Expanding basic entomological knowledge by using mosquito surveillance bycatch. *Annals of the Entomological Society of America*, 113, 439–446.
- Ji, Y., Huotari, T., Roslin, T., Schmidt, N.M., Wang, J., Yu, D.W. et al. (2020) SPIKEPIPE: a metagenomic pipeline for the accurate quantification of eukaryotic species occurrences and intraspecific abundance change using DNA barcodes or mitogenomes. *Molecular Ecology Resources*, 20, 256–267.
- Kehoe, R., Frago, E. & Sanders, D. (2020) Cascading extinctions as a hidden driver of insect decline. *Ecological Entomology*. https://doi .org/10.1111/een.12985.
- Kitson, J.J.N., Hahn, C., Sands, R.J., Straw, N.A., Evans, D.M. & Lunt, D.H. (2019) Detecting host-parasitoid interactions in an invasive lepidopteran using nested tagging DNA metabarcoding. *Molecular Ecology*, 28, 471–483.
- Montoya, J.M., Pimm, S.L. & Solé, R.V. (2006) Ecological networks and their fragility. *Nature*, 442, 259–264.
- Pilosof, S., Porter, M.A., Pascual, M. & Kéfi, S. (2017) The multilayer nature of ecological networks. *Nature Ecology and Evolution*, 1, http://dx.doi.org/10.1038/s41559-017-0101.
- Piper, A.M., Batovska, J., Cogan, N.O.I., Weiss, J., Cunningham, J.P., Rodoni, B.C. *et al.* (2019) Prospects and challenges of implementing DNA metabarcoding for high-throughput insect surveillance. *Giga-Science*, 8, 1–22.
- Pocock, M.J.O., Evans, D.M. & Memmott, J. (2012) The robustness and restoration of a network of ecological networks. *Science*, 335, 973–977.
- Poisot, T., Baiser, B., Dunne, J.A., Kéfi, S., Massol, F., Mouquet, N. et al. (2016) Mangal - making ecological network analysis simple. *Ecography*, 39, 384–390.
- Raimundo, R.L.G., Guimarães, P.R. & Evans, D.M. (2018) Adaptive networks for restoration ecology. *Trends in Ecology & Evolution*, 33, 664–675.
- Redhead, J.W., Woodcock, B.A., Pocock, M.J.O., Pywell, R.F., Vanbergen, A.J. & Oliver, T.H. (2018) Potential landscape-scale pollinator networks across Great Britain: structure, stability and influence of agricultural land cover. *Ecology Letters*, 21, 1821–1832.

© 2021 The Authors. *Ecological Entomology* published by John Wiley & Sons Ltd on behalf of Royal Entomological Society *Ecological Entomology*, **46**, 693–698

- Skvarla, M.J., Larson, J.L., Fisher, J.R. & Dowling, A.P.G. (2021) A review of terrestrial and canopy malaise traps. Annals of the Entomological Society of America, 114, 27–47.
- Staniczenko, P.P.A., Sivasubramaniam, P., Suttle, K.B. & Pearson, R.G. (2017) Linking macroecology and community ecology: refining predictions of species distributions using biotic interaction networks. *Ecology Letters*, 20, 693–707.
- van Klink, R., Bowler, D.E., Gongalsky, K.B., Swengel, A.B., Gentile, A. & Chase, J.M. (2020) Meta-analysis reveals declines in terrestrial but increases in freshwater insect abundances. *Science*, **368**, 417–420.
- Wagner, D.L. (2020) Insect declines in the Anthropocene. Annual Review of Entomology, 65, 457–480.

Accepted 15 March 2021 First published online 3 May 2021 Associate Editor: Alex Córdoba-Aguilar